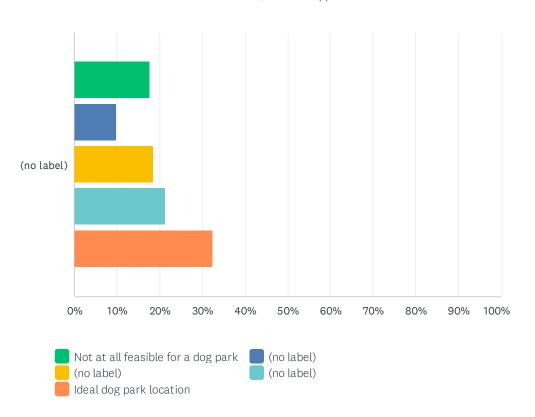
Q1 Rate as a Dog Park-Krusi

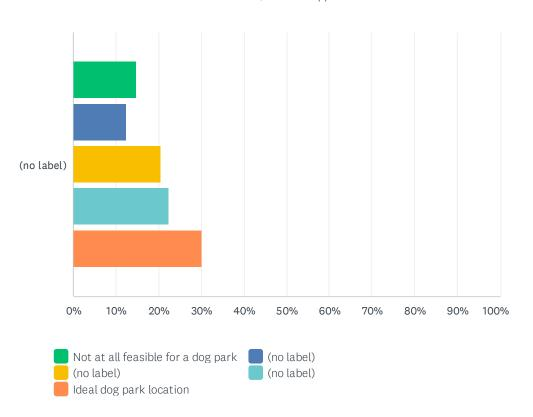




| | NOT AT ALL FEASIBLE FOR A DOG PARK | (NO LABEL) | (NO LABEL) | (NO LABEL) | IDEAL DOG PARK LOCATION | TOTAL | WEIGHTED AVERAGE |
|--------|------------------------------------|---------------|---------------|---------------|----------------------------|-------|---------------------|
| (no | 17.78% | 9.90% | 18.63% | 21.26% | 32.44% | | |
| label) | 291 | 162 | 305 | 348 | 531 | 1,637 | 3.41 |

Q2 Rate as a Dog Park-Towata

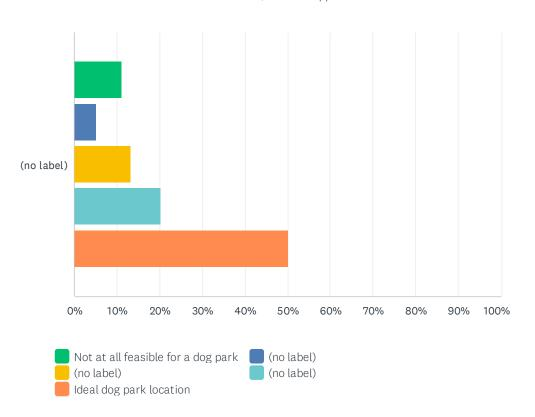




| | NOT AT ALL FEASIBLE FOR A DOG PARK | (NO LABEL) | (NO LABEL) | (NO LABEL) | IDEAL DOG PARK LOCATION | TOTAL | WEIGHTED AVERAGE |
|--------|------------------------------------|---------------|---------------|---------------|----------------------------|-------|---------------------|
| (no | 14.72% | 12.28% | 20.53% | 22.48% | 29.99% | | |
| label) | 241 | 201 | 336 | 368 | 491 | 1,637 | 3.41 |

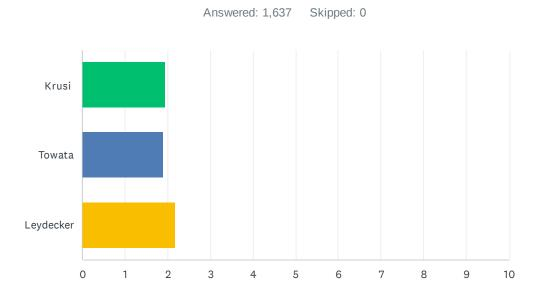
Q3 Rate as a Dog Park-Leydecker





| | NOT AT ALL FEASIBLE FOR A DOG PARK | (NO LABEL) | (NO LABEL) | (NO LABEL) | IDEAL DOG PARK LOCATION | TOTAL | WEIGHTED AVERAGE |
|--------|------------------------------------|---------------|---------------|---------------|----------------------------|-------|---------------------|
| (no | 11.12% | 5.19% | 13.19% | 20.34% | 50.15% | | |
| label) | 182 | 85 | 216 | 333 | 821 | 1,637 | 3.93 |

Q4 Now that you've had the opportunity to review the three possible dog park locations, please list the three sites in ranked order of best location to worst location. (1 best-3 worst)



| | 1 | 2 | 3 | TOTAL | SCORE |
|-----------|---------------|---------------|---------------|-------|-------|
| Krusi | 30.24% 495 | 32.19% 527 | 37.57% 615 | 1,637 | 1.93 |
| Towata | 23.27% 381 | 43.07% 705 | 33.66% 551 | 1,637 | 1.90 |
| Leydecker | 46.49% 761 | 24.74% 405 | 28.77% 471 | 1,637 | 2.18 |

Q5 Please give us any feedback on your opinion of each site.

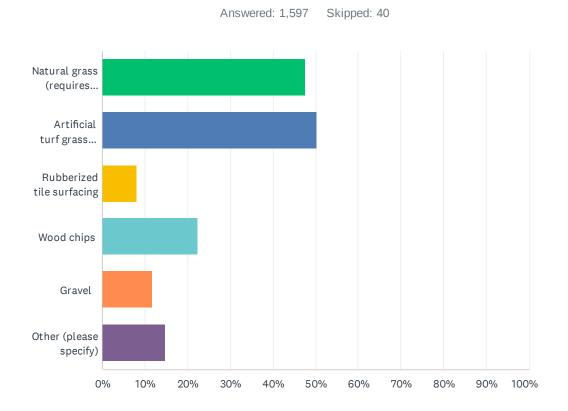
Answered: 858 Skipped: 779

| ANSWER CHOICES | RESPONSES | |
|----------------|-----------|-----|
| Krusi | 83.45% | 716 |
| Towata | 76.92% | 660 |
| Leydecker | 84.62% | 726 |

Q6 We'd love to hear any other locations in the City of Alameda that you think could work for a dog park and are located East of Grand Street or on Bay Farm Island.

Answered: 397 Skipped: 1,240

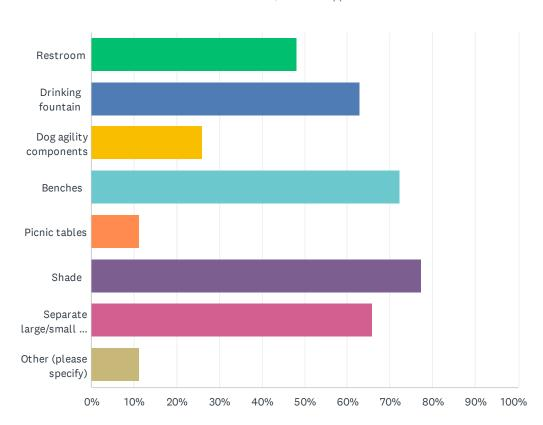
Q7 What type of surface in a dog park do you think is best? Check all that apply



| ANSWER CHOICES | RESPONSES | |
|--|-----------|-----|
| Natural grass (requires weekly scheduled closures for maintenance) | 47.53% | 759 |
| Artificial turf grass intended for dog parks | 50.41% | 805 |
| Rubberized tile surfacing | 8.08% | 129 |
| Wood chips | 22.42% | 358 |
| Gravel | 11.77% | 188 |
| Other (please specify) | 14.78% | 236 |
| Total Respondents: 1,597 | | |

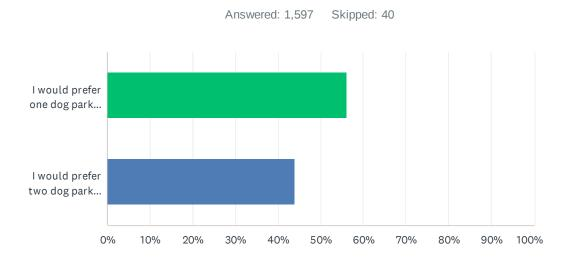
Q8 What type of additional amenities do you want at a dog park?





| ANSWER CHOICES | RESPONSES | |
|--------------------------------|-----------|-------|
| Restroom | 48.15% | 769 |
| Drinking fountain | 62.93% | 1,005 |
| Dog agility components | 25.99% | 415 |
| Benches | 72.32% | 1,155 |
| Picnic tables | 11.33% | 181 |
| Shade | 77.46% | 1,237 |
| Separate large/small dog areas | 65.81% | 1,051 |
| Other (please specify) | 11.27% | 180 |
| Total Respondents: 1,597 | | |

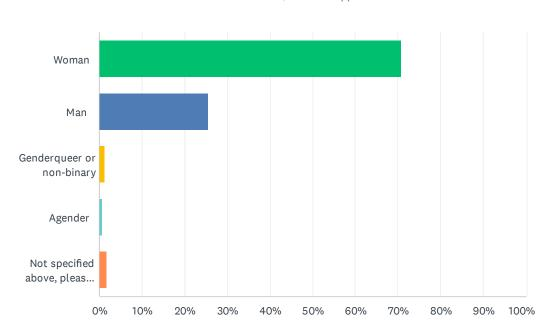
Q9 The Recreation and Parks Department has a total budget of \$75,000 for this project. We want to hear your preference on how we spend those funds.



| ANSWER CHOICES | RESPONSES | |
|--|-----------|-------|
| I would prefer one dog park that has more amenities | 56.11% | 896 |
| I would prefer two dog parks that each have less amenities | 43.89% | 701 |
| TOTAL | | 1,597 |

Q10 What is your gender identity?

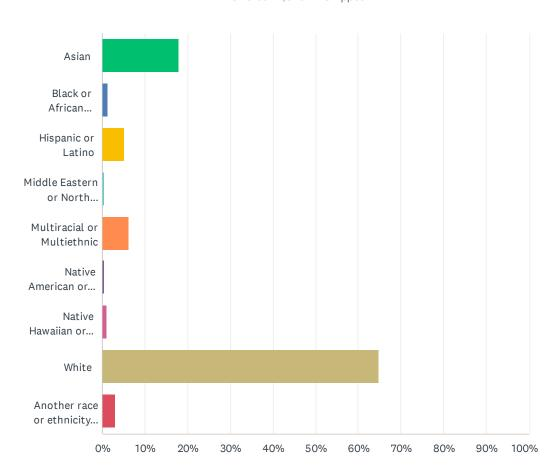




| ANSWER CHOICES | RESPONSES | |
|-------------------------------------|-----------|-------|
| Woman | 70.81% | 1,099 |
| Man | 25.58% | 397 |
| Genderqueer or non-binary | 1.35% | 21 |
| Agender | 0.64% | 10 |
| Not specified above, please specify | 1.61% | 25 |
| TOTAL | | 1,552 |

Q11 What is your race or ethnicity?

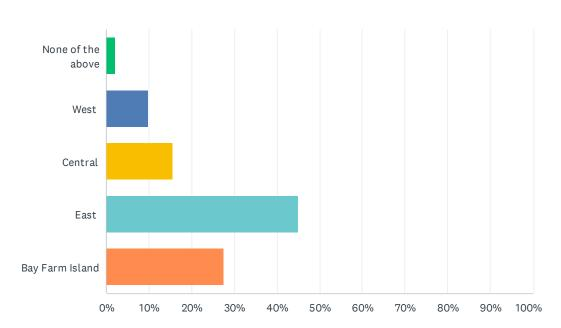
Answered: 1,516 Skipped: 121



| ANSWER CHOICES | RESPONSES | |
|--|-----------|-------|
| Asian | 17.81% | 270 |
| Black or African American | 1.32% | 20 |
| Hispanic or Latino | 5.15% | 78 |
| Middle Eastern or North African | 0.33% | 5 |
| Multiracial or Multiethnic | 6.13% | 93 |
| Native American or Alaska Native | 0.40% | 6 |
| Native Hawaiian or other Pacific Islander | 0.99% | 15 |
| White | 64.91% | 984 |
| Another race or ethnicity, please describe below | 2.97% | 45 |
| TOTAL | | 1,516 |

Q12 Where do you live in Alameda?





| ANSWER CHOICES | RESPONSES | |
|-------------------|-----------|-----|
| None of the above | 2.24% | 35 |
| West | 9.71% | 152 |
| Central | 15.53% | 243 |
| East | 44.98% | 704 |
| Bay Farm Island | 27.54% | 431 |
| TOTAL | 1,5 | 565 |

Q13 If you are interested in receiving informational emails about this topic. Please enter an email.

Answered: 568 Skipped: 1,069

| ANSWER CHOICES | RESPONSES | |
|-----------------|-----------|-----|
| Name | 0.00% | 0 |
| Company | 0.00% | 0 |
| Address | 0.00% | 0 |
| Address 2 | 0.00% | 0 |
| City/Town | 0.00% | 0 |
| State/Province | 0.00% | 0 |
| ZIP/Postal Code | 0.00% | 0 |
| Country | 0.00% | 0 |
| Email Address | 100.00% | 568 |
| Phone Number | 0.00% | 0 |