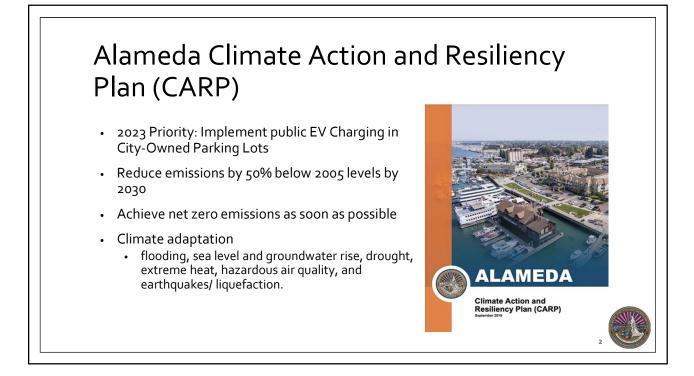
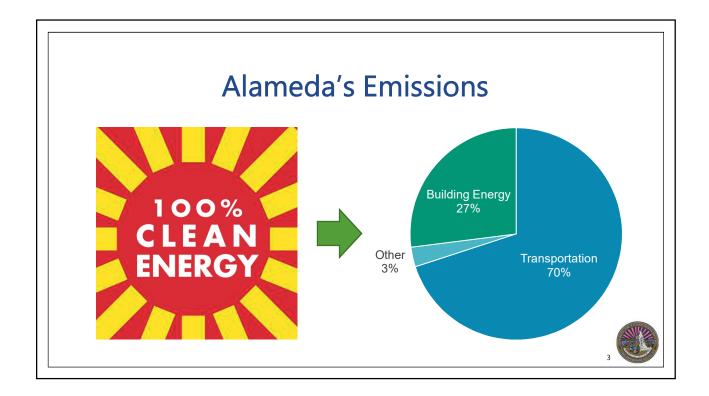
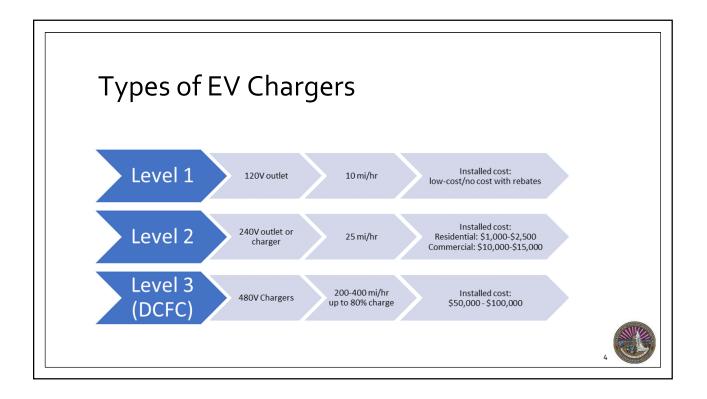
Public EV Charging in City-Owned Facilities

May 24, 2023



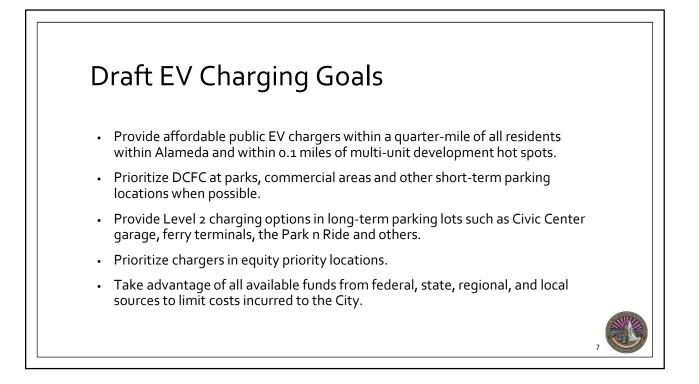


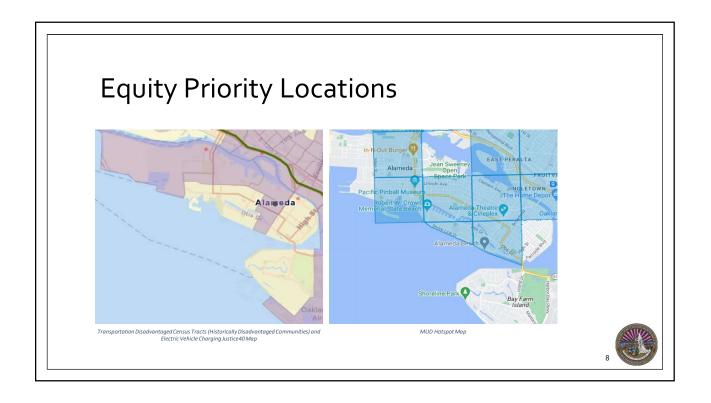


Charging Locations

- Home charging
 - Lowest cost, most convenient
 - Requires private driveway or garage
- Workplace charging
 - Alternate primary charger for commuters if home charging not available
 - Encourages daytime charging when more renewables available
- Public charging
 - Accessible to everyone
 - Allows residents and visitors to charge while shopping, dining or visiting the park
 - Supports EV owners without access to home or workplace charging

| Current Public Ch | argers | | |
|-----------------------------|--------------------------------|----------------------|--------------------|
| | Site Name | Level of Charging | Number of Ports |
| | Target Parking Lot | DCFC | 6 |
| JINGLETOWN KENID DY TRAC | Nob Hill Foods | DCFC | 2 |
| LEONARDVIELE | Alameda Municipal Power | DCFC | 1 |
| | Civic Center Garage | L2 | 4 |
| san Lea | South Shore Ctr (West) | L2 | 2 |
| | South Shore Ctr (East) | Tesla only | 12 |
| Bay Farm Island | Broadway Management (Employee) | L2 | 2 |
| | Harbor Bay Park (Employee) | L2 | 14 |
| | Home2Suites (Guest) | L2 | 2 |





Public Charing Locations

- City owned parking lots
- Curbside (adjacent to city owned sites)
- Shopping centers
- Schools
- Other public facilities

Charging Fuel Infrastructure Grant Bipartisan Infrastructure Law funding through US DOT Goal Facilitate broad public access to a national charging and alternative fuel infrastructure network to accelerate adoption of zero emissions vehicles Implement Justice40 objectives, lower transportation costs, and increase economic oportunity Advance job quality, workforce development, and workforce equity Funding: \$500,000 to \$15 million Publicly accessible sites; prioritize equity priority locations

| Site Name | Site Address | Justice 40 Area | MUD Hotspot | Charger Type (Ports) | Cost Estimate |
|-----------------------------------|----------------------|--------------------|----------------|----------------------------|------------------|
| Central Ave Lot (Municipal Lot C) | 2312 Central Ave | Yes | Yes | DCFC (2) | \$417,152 |
| Civic Center Garage | 1416 Oak St | Yes | Yes | L2 (6) | \$212,626 |
| Mastick Senior Center | 1155 Santa Clara Ave | No | No | L2 (4) | \$115.101 |
| West End Lot (Municipal Lot W) | 711 Santa Clara Ave | No | No | DCFC (2) | \$417,152 |
| Jean Sweeney Park | 1925 Sherman St | Yes | No | DCFC (2) | \$417,152 |
| HBI Park and Ride | 300 Island Dr | No | No | L2 (10) | \$233,018 |
| Total | | | | 26 | \$1.81 M |

Potential City Owned EV Charging Sites

| Site Name | Site Address | Justice 40 Area | MUD Hotspot | Charger Type | Cost Estimate | |
|--------------------------------|----------------------|--------------------|----------------|-----------------|------------------|----|
| Park Ave Lot (Municipal Lot A) | 1418 Park Ave | No | Yes | DCFC (2) | \$412.064 | |
| Washington Park | 1333 8th St | No | Yes | DCFC (4) | \$626,084 | |
| BFI Library | 3221 Mecartney Rd | No | No | DCFC (4) | \$626,084 | |
| Lincoln Park | 1450 High St | No | No | DCFC (1) | \$286,829 | |
| Main Library | 1550 Oak St | Yes | Yes | DCFC (2) | \$412.064 | |
| Woodstock Park | 351 Cypress St | Yes | Yes | Level 2 (4) | \$128,972 | |
| City Hall West | 950 W Mall Square | Yes | No | Level 2 (4) | \$128,972 | |
| Estuary Park | 230 Mosley Ave | Yes | Yes | DCFC (1) | \$286,829 | _ |
| City Hall | 2263 Santa Clara Ave | Yes | Yes | DCFC (2) | \$412.064 | |
| Total | | | | 24 | \$3.32 M | 12 |

