
ALAMEDA AQUATIC CENTER



CITY OF ALAMEDA 2226 SANTA CLARA AVENUE


PROJECT NUMBER: 202407

ALAMEDA, CA 94501

PLANNING RESUBMITTAL FEBRUARY 14, 2025

		REVISION		
_ 1	T 7.0	NUMBER	DATE	DESCRIPTION
	architecture+ urban design			
	M. 25 M. on silke, silke, on silke, silke, on silke, w			
	urhan decion			
	the second second is a second			

Exhibit 1
Item 5-C, March 10, 2025
Planning Board Meeting



CODE ANALYSIS

APPLICABLE CODES:

California Code of Regulations, Title 24, Published by the California Building Standards Commission:

Part 1, "2022 California Administrative Code" (CAC) Part 2, "2022 California Building Code" (CBC)

Part 3, "2022 California Electrical Code" (CEC) Part 4, "2022 California Mechanical Code" (CMC)

Part 5, "2022 California Plumbing Code" (CPC) Part 6, "2022 California Energy Code" (CEC)

Part 9, "2022 California Fire Code" (CFC) Part 11, "2022 California Green Building Standards Code" Part 12, "2022 California Reference Standards Code"

City of Alameda Municipal Codes

CBC SUMMARY:

CHAPTER 3: OCCUPANCY CLASSIFICATION AND USE

A-5 Outdoor Swimming Pool with Spectator Seating

A-3 Multipurpose Room B Offices S-2 Low Hazard Storage

CHAPTER 5: GENERAL BUILDING HEIGHTS AND AREAS

504: Building Height and Number of Stories Building Height: The vertical distance from grade plane to the average height of the highest roof surface.

Grade Plane: A reference plane representing the average of finished ground level adjoining the building at exterior walls. Where the finished ground level slopes away from the exterior walls, the reference plane shall be established by the lowest points within the area between the building and the lot line or, where the lot line is more than 6 feet (1829 mm) from the building, between the building and a point 6 feet (1829 mm) from the building.

Stories: 1 Max Building Height*: 21'-8"

*See exterior elevations A301 for location of measurement from established grade plane

506: Building Area in Square Feet:

The area included within surrounding exterior walls, or exterior walls and fire walls, exclusive of vent shafts and courts. Areas of the building not provided with surrounding walls shall be included in the building area if such areas are included within the horizontal projection of the roof or floor above.

Total Building Area:	6,346.17
Covered Roof Area:	606.10
Enclosed Building Area:	5,740.07

Section 508.3 Non-separated occupancies:

Different occupancies are not required to be separated as long as building area and height are based on the requirements of the most restrictive occupancy. The most restrictive occupancy is A-3, therefore if the building complies with code allowances for A-3 occupancy we can consider the building to be a nonseparated A-3 occupancy.

Construction	Most Restrictive	Area (SF)	Height (Stories / Feet)
Type	Occupancy	Per Table 506.2	
VB	A-3	24,000 sf (S1)	1 / 60'

Table assumes building is fully sprinklered.

CHAPTER 6: TYPES OF CONSTRUCTION

Fire resistance rating of building elements in hours

Building Element	Construction Type VB
Primary structural frame	0
Bearing wall - exterior	0
Bearing wall - interior	0
Non-bearing walls - exterior	0
Non-bearing walls - interior	0
Floor construction and secondary members	0
Roof construction and secondary members	0

COVERED ROOF AREA

FLOOR PLAN - BUILDING AREA

1/16" = 1'-0"

CHAPTER 7: SMOKE AND PROTECTION FEATURES

Fire Resistance Rating For Exterior Walls Based on Fire Separation Distance Based on Table 705.5 for Construction Type VB Occupancy Groups A, B, S-2

Fire separation distance = X feet	Rating (Hours)
x > 5	1
5 <u><</u> X < 10	1
10 <u><</u> X < 30	0
5 <u><</u> X < 30	0

CHAPTER 7A: MATERIALS AND CONSTRUCTION METHODS FOR EXTERIOR WILDFIRE EXPOSURE Project is not located in a WUI (Wildland Urban Interface) Area as defined by 702a and this chapter does not apply. **CHAPTER 8: INTERIOR FINISHES**

Interior wall and ceiling finish requirements by occupancy Based on Table 803.13 for a sprinklered building rating class as defined by 803.1.2.

Group	Interior exit stairways and ramps and exit passageways	Corridors and enclosure for exit access stairways and ramps	Rooms and enclosed spaces	
A-3	В	В	С	

CHAPTER 9: FIRE PROTECTION AND LIFE SAFETY SYSTEM Fire Area: Fire area is defined as the floor area enclosed by exterior building walls. Horizontal projections of the roof or floor above shall be

Fire area does not exceed 12,000 SF. Sprinklers are not required by Chapter 9, but are required for our building area and construction per Chapter 5, therefore sprinkler system to be provided.

CHAPTER 10: MEANS OF EGRESS

included in the fire area.

Means of egress is to be provided per the calculated occupant loads for the various occupancy groups per Table 1004.1.2. The number of exits provided are based on the calculated occupant loads per Tables 1006.3.1 and 1006.3.2(2) with 2 exits provided where there are more than 49 occupants, 3 exits for more than 500 occupants and 4 exits for more than 1,000 occupants. The egress component widths for the exterior areas such as the pool and pool deck will be calculated per CBC Sections 1005.3.1 and 1005.3.2 as unsprinklered areas.

CHAPTER 11B: ACCESSIBILITY TO PUBLIC BUILDINGS, ACCOMMODATIONS, COMMERCIAL BUILDINGS AND PUBLIC HOUSING The building is a public accommodation and is to be accessible per the requirements of CBC Chapter 11B.

Water slides, raised diving boards and diving platforms shall not be required to comply with these requirements or to be on an accessible route; an accessible route complying with Division 4 shall be provided to the ground- or floor-level entry points, where provided, of stairs, ladders or other means of reaching the raised elements or area

PLUMBING FIXTURE ANALYSIS

PLUMBING FIXTURE CALCULATION PER CBC SECTION 3116B.2--DEPT. OF PUBLIC HEALTH

5 6 5 9

PLUMBING FIXTURE OCCUPANT COUNT PER CBC SECTION 3116B.2 OCC. LOAD 7,448 SF ACTIVITY POOL 3,289 SF

PLUMBING FIXTURES REQUIRED PER CBC 3116B.2 & CBC 3117B OCCUPANCY: SWIMMING POOLS* (359 MALE, 359 FEMALE) OCCUPANTS: 717 WATER CLOSET URINAL BATHTUBS OR DRINKING LAVATORIES OTHER **FOUNTAINS** SHOWERS

15

4

10,737 SF

*per CBC Section 3116B.2 and 3117B.

REQUIRED:

THE PROJECT ALSO COMPLIES WITH THE CALIFORNIA PLUMBING CODE 422:

PLUMBING FIXTURE OCCUPANT COUNT PER CPC TABLE 4-1

AREA	TYPE OF OCCUPANCY	AREA	LOAD FACTOR	NO. OF OCCUPANTS
ASSEMBLY USE - CONFERENCE, DINING/DRINKIN	IG, LOUNGE (PORTABLE SEAT	ING/TABLE SPA	CE)	
MULTI-PURPOSE ROOM	A-3	309 SF	30	1
				1
ASSEMBLY USE - CONFERENCE, DINING/DRINKIN	IG, LOUNGE (PORTABLE SEAT	ING/TABLE SPA	CE)	
LAWN	A-5	256 SF	30	
LAWN	A-5	163 SF	30	
LAWN	A-5	189 SF	30	
LAWN	A-5	114 SF	30	
LAWN	A-5	96 SF	30	
				3
ASSEMBLY USE - FIXED SEATS				
SPECTATOR SEATING	A-5	25 SF	50% SEATS	
SPECTATOR SEATING	A-5	384 SF	50% SEATS	Į.
SPECTATOR SEATING	A-5	402 SF	50% SEATS	ţ
SPECTATOR SEATING	A-5	282 SF	50% SEATS	(
SPECTATOR SEATING	A-5	25 SF	50% SEATS	
				15
EXERCISE (FITNESS)				
ACTIVITY POOL	A-5	3,289 SF	50	

ACTIVITY FOOL	A-5	3,209 3F	30	
LAP POOL	A-5	7,448 SF	50	14
				21
BUSINESS USE - OFFICE, SALES/SOLICITING, ADMINISTRATION	N, FOOD PROCE	SSING, COURTR	OOM, AMBULAT	ORY CLINIC
TICKETING	R	194 SF	150	

MANAGER OFFICE 129 SF AQUATICS DIRECTOR OFFICE 159 SF LIFEGUARD / FIRST AID

PLUMBING FIXTURES REQUIRED PER CPC TABLE 422.1

PLUMBING FIXTURES REQUIRED PER CFC TABLE 422.1									
OCCUPANCY: ASSEMBLY - A-3*				OCCUPANTS: 420			(210 MALE, 210 FEMALE)		
	WATER	CLOSET	URINAL	LAVAT	ORIES	BATHTUBS OR	DRINKING	OTHER	
	MALE	FEMALE	MALE	MALE	FEMALE	SHOWERS	FOUNTAINS		
REQUIRED:	3	6	2	2	4	1	2	1 Service Sink	
	•	•		•	•				

*Typical without fixed or permanent seating; arcades, places of worship, museums, libraries, lecture halls, gymnasiums (without spectator seating), indoor pools (without spectator seating)

PLUMBING FIXTURES PROVIDED

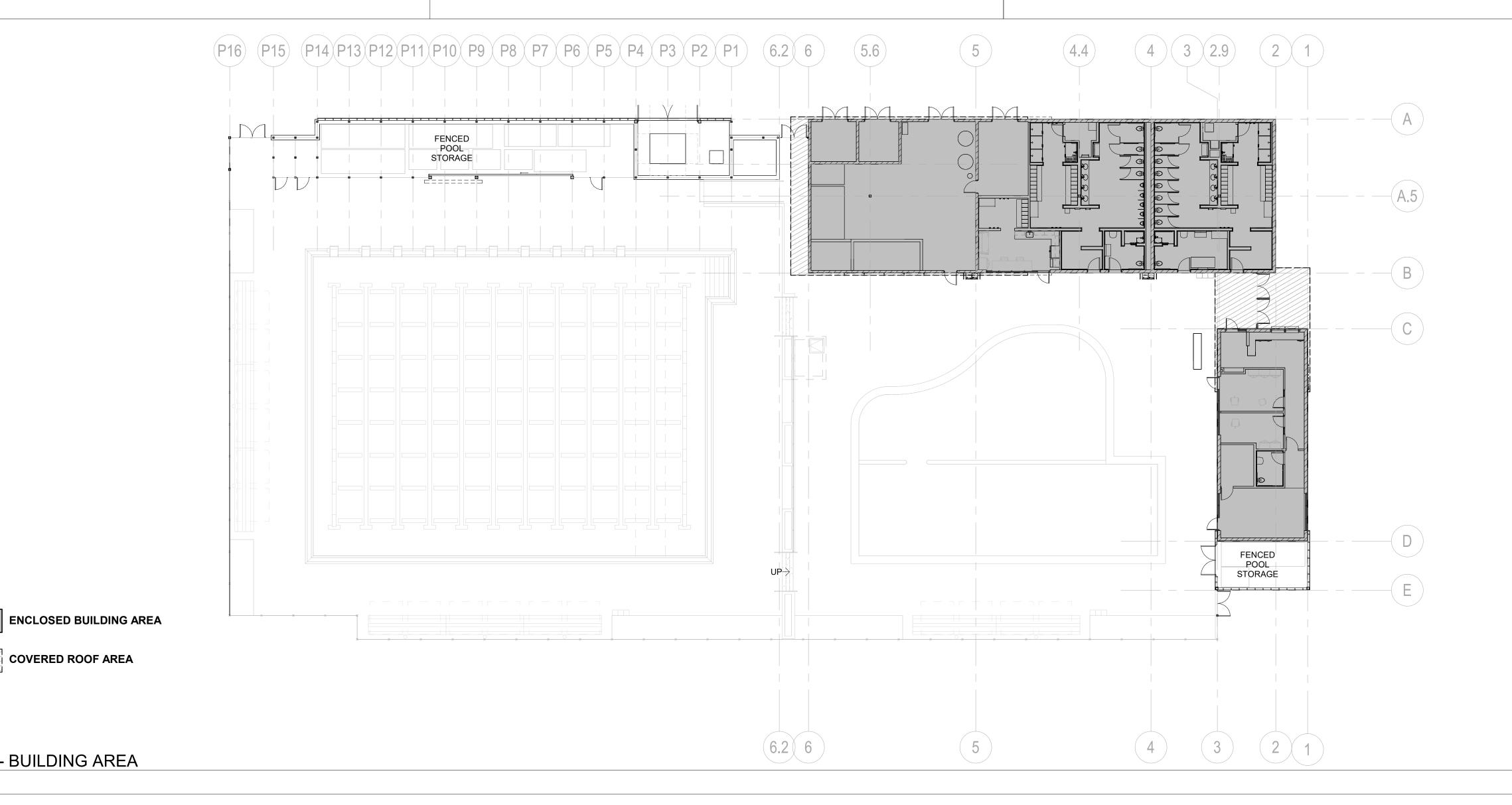
TOTAL OCCUPANTS

FIXTURE COUNTS EQUAL OR EXCEED CH. 31B REQUIREMENTS WHICH ARE MORE STRINGENT THAN CPC REQUIREMENTS FOR THIS PROJECT.

TOR THIS PROJECT.								
	WATER	CLOSET	URINAL	LAVAT	ORIES	BATHTUBS OR	DRINKING	SERVICE SINKS
	MALE	FEMALE	MALE	MALE	FEMALE	SHOWERS	FOUNTAINS	
PROVIDED:	5	9	5	5	5	15	4	2

FIXTURES IN ALL-GENDER/GENDER NEUTRAL AND SINGLE-OCCUPANCY TOILET ROOMS ARE ASSIGNED

EQUALLY TO MEN AND WOMEN. FIXTURES IN THE SINGLE-OCCUPANCY OFFICE RESTROOM ARE EXCLUDED FROM THE COUNT, FOR THE PURPOSES OF THE CODE ANALYSIS.



urban design

PROJECT: **ALAMEDA AQUATIC**

> CENTER **JEAN SWEENEY**

OPEN SPACE PARK 1100 ATLANTIC AVENUE ALAMEDA, CA 94501

202407

CITY OF ALAMEDA

PROJECT NUMBER:

2226 SANTA CLARA AVENUE ALAMEDA, CA 94501 PROJECT TEAM:

ARCHITECT: ELS ARCHITECTURE AND URBAN DESIGN 2040 Addison Street Berkeley, CA 94704 P: 510.549.2929

CIVIL ENGINEER: BKF ENGINEERS 1646 N. California Blvd, Suite 400 Walnut Creek, CA 94596

P: 925.940.2200 LANDSCAPE ARCHITECT: 2200 Bridgeway Sausalito, CA 94965

P: 415.332.5100

P: 415.837.0700

STRUCTURAL ENGINEER: FORELL/ELSESSER ENGINEERS, INC. 160 Pine Street, 6th Floor San Francisco, CA 94111

MEP / FIRE PROTECTION: **GUTTMANN & BLAEVOET** 1620 Montgomery Street, Suite 230 San Francisco, CA 94111 P: 415.655.4000

AQUATICS: AQUATICS DESIGN GROUP 2226 Faraday Avenue Carlsbad, CA 92008 P: 760.438.8400

NUMBER DATE DESCRIPTION

PLANNING RESUBMITTAL

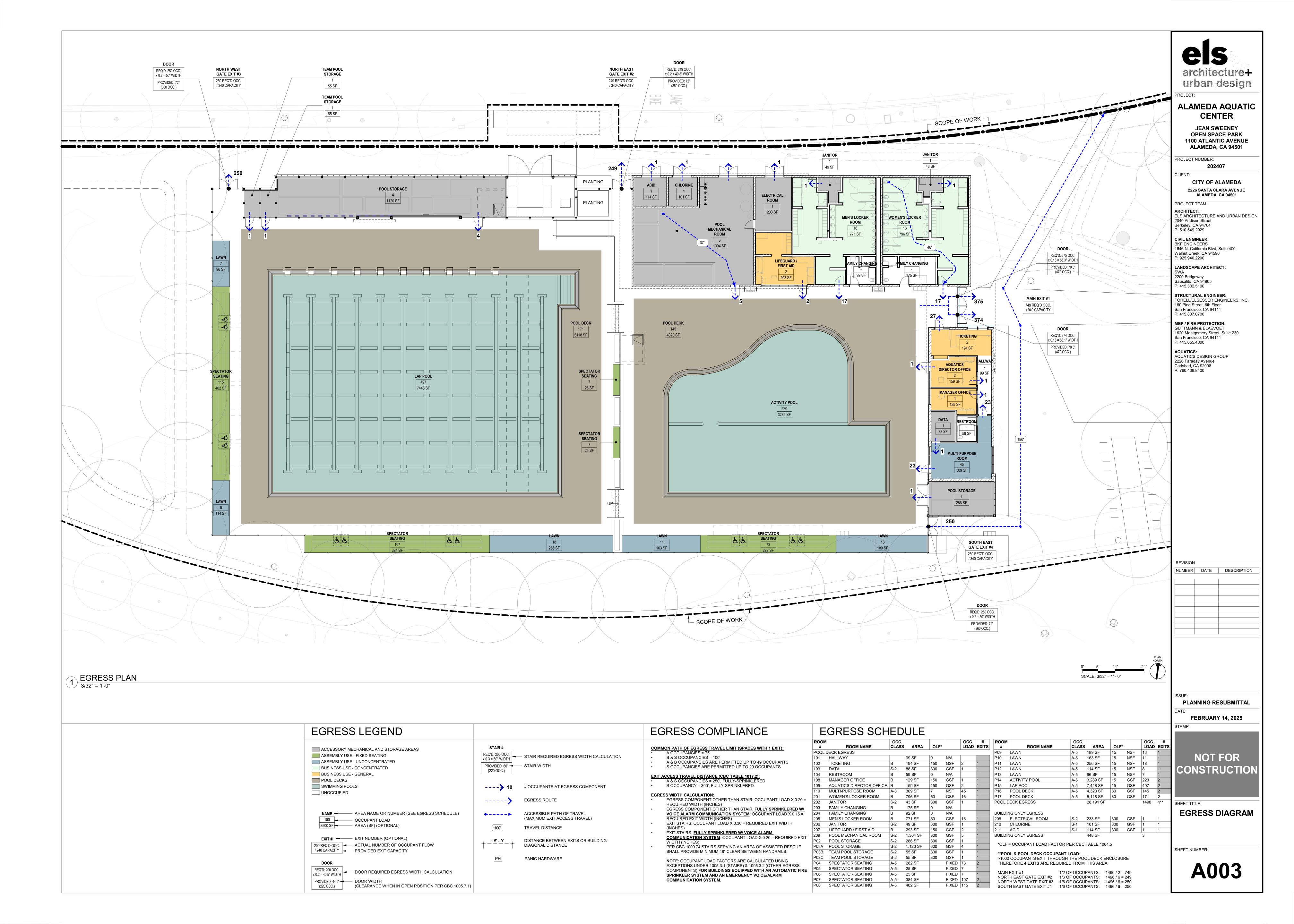
NOT FOR CONSTRUCTION

FEBRUARY 14, 2025

SHEET TITLE:

CODE ANALYSIS & **PLUMBING FIXTURE CALCULATIONS** SHEET NUMBER:

A002









NORTHEAST AERIAL FROM ATLANTIC AVE.



NORTHWEST AERIAL FROM INTERSECTION OF ATLANTIC AVE. & WILMA CHAN WAY

el	S
archit	tecture+
urbar	ndesign

PROJECT: **ALAMEDA AQUATIC**

CENTER **JEAN SWEENEY**

OPEN SPACE PARK

1100 ATLANTIC AVENUE ALAMEDA, CA 94501 PROJECT NUMBER:

CITY OF ALAMEDA

2226 SANTA CLARA AVENUE ALAMEDA, CA 94501

PROJECT TEAM:

ARCHITECT: ELS ARCHITECTURE AND URBAN DESIGN 2040 Addison Street Berkeley, CA 94704 P: 510.549.2929

BKF ENGINEERS 1646 N. California Blvd, Suite 400 Walnut Creek, CA 94596 P: 925.940.2200

CIVIL ENGINEER:

LANDSCAPE ARCHITECT:

2200 Bridgeway Sausalito, CA 94965 P: 415.332.5100

STRUCTURAL ENGINEER:
FORELL/ELSESSER ENGINEERS, INC.
160 Pine Street, 6th Floor
San Francisco, CA 94111
P: 415.837.0700

MEP / FIRE PROTECTION: GUTTMANN & BLAEVOET 1620 Montgomery Street, Suite 230 San Francisco, CA 94111 P: 415.655.4000

AQUATICS:
AQUATICS DESIGN GROUP
2226 Faraday Avenue
Carlsbad, CA 92008
P: 760.438.8400

REVISION								
NUMBER	NUMBER DATE DESCRIPTION							

PLANNING RESUBMITTAL

FEBRUARY 14, 2025

NOT FOR CONSTRUCTION

RENDERINGS



ENTRY VIEW FROM CROSS ALAMEDA TRAIL



ENTRY VIEW FROM ATLANTIC AVE. NEAR OAK TREE



COMPETITION POOL VIEW

els architecture+ urban design

ALAMEDA AQUATIC CENTER

JEAN SWEENEY OPEN SPACE PARK 1100 ATLANTIC AVENUE ALAMEDA, CA 94501

PROJECT NUMBER:

CITY OF ALAMEDA 2226 SANTA CLARA AVENUE ALAMEDA, CA 94501

PROJECT TEAM:

ARCHITECT:
ELS ARCHITECTURE AND URBAN DESIGN
2040 Addison Street
Berkeley, CA 94704
P: 510.549.2929

CIVIL ENGINEER:
BKF ENGINEERS
1646 N. California Blvd, Suite 400
Walnut Creek, CA 94596
P: 925.940.2200

LANDSCAPE ARCHITECT:

2200 Bridgeway Sausalito, CA 94965 P: 415.332.5100

STRUCTURAL ENGINEER:
FORELL/ELSESSER ENGINEERS, INC.
160 Pine Street, 6th Floor
San Francisco, CA 94111
P: 415.837.0700

MEP / FIRE PROTECTION: GUTTMANN & BLAEVOET 1620 Montgomery Street, Suite 230 San Francisco, CA 94111 P: 415.655.4000

AQUATICS:
AQUATICS DESIGN GROUP
2226 Faraday Avenue
Carlsbad, CA 92008
P: 760.438.8400

NUMBER DATE DESCRIPTION

PLANNING RESUBMITTAL

FEBRUARY 14, 2025

NOT FOR CONSTRUCTION

RENDERINGS



BLACK



WINDSCREEN MESH

SILVER ANODIZED ALUMINUM PERFORATED CORRUGATED METAL PANEL DOOR & WINDOW FRAMES



MORIN C37 IN PATINA GREEN



BASALITE

CMU BLOCK



ENTRY VIEW FROM CROSS ALAMEDA TRAIL

architecture+ urban design

ALAMEDA AQUATIC CENTER

ALAMEDA, CA 94501

JEAN SWEENEY OPEN SPACE PARK 1100 ATLANTIC AVENUE

PROJECT NUMBER:

202407

CITY OF ALAMEDA

2226 SANTA CLARA AVENUE ALAMEDA, CA 94501 PROJECT TEAM:

ARCHITECT: ELS ARCHITECTURE AND URBAN DESIGN 2040 Addison Street Berkeley, CA 94704 P: 510.549.2929

1646 N. California Blvd, Suite 400 Walnut Creek, CA 94596 P: 925.940.2200

CIVIL ENGINEER: BKF ENGINEERS

LANDSCAPE ARCHITECT: 2200 Bridgeway Sausalito, CA 94965 P: 415.332.5100

STRUCTURAL ENGINEER: FORELL/ELSESSER ENGINEERS, INC. 160 Pine Street, 6th Floor San Francisco, CA 94111 P: 415.837.0700

MEP / FIRE PROTECTION:
GUTTMANN & BLAEVOET
1620 Montgomery Street, Suite 230
San Francisco, CA 94111 P: 415.655.4000

AQUATICS:
AQUATICS DESIGN GROUP 2226 Faraday Avenue Carlsbad, CA 92008 P: 760.438.8400

REVISION NUMBER DATE DESCRIPTION

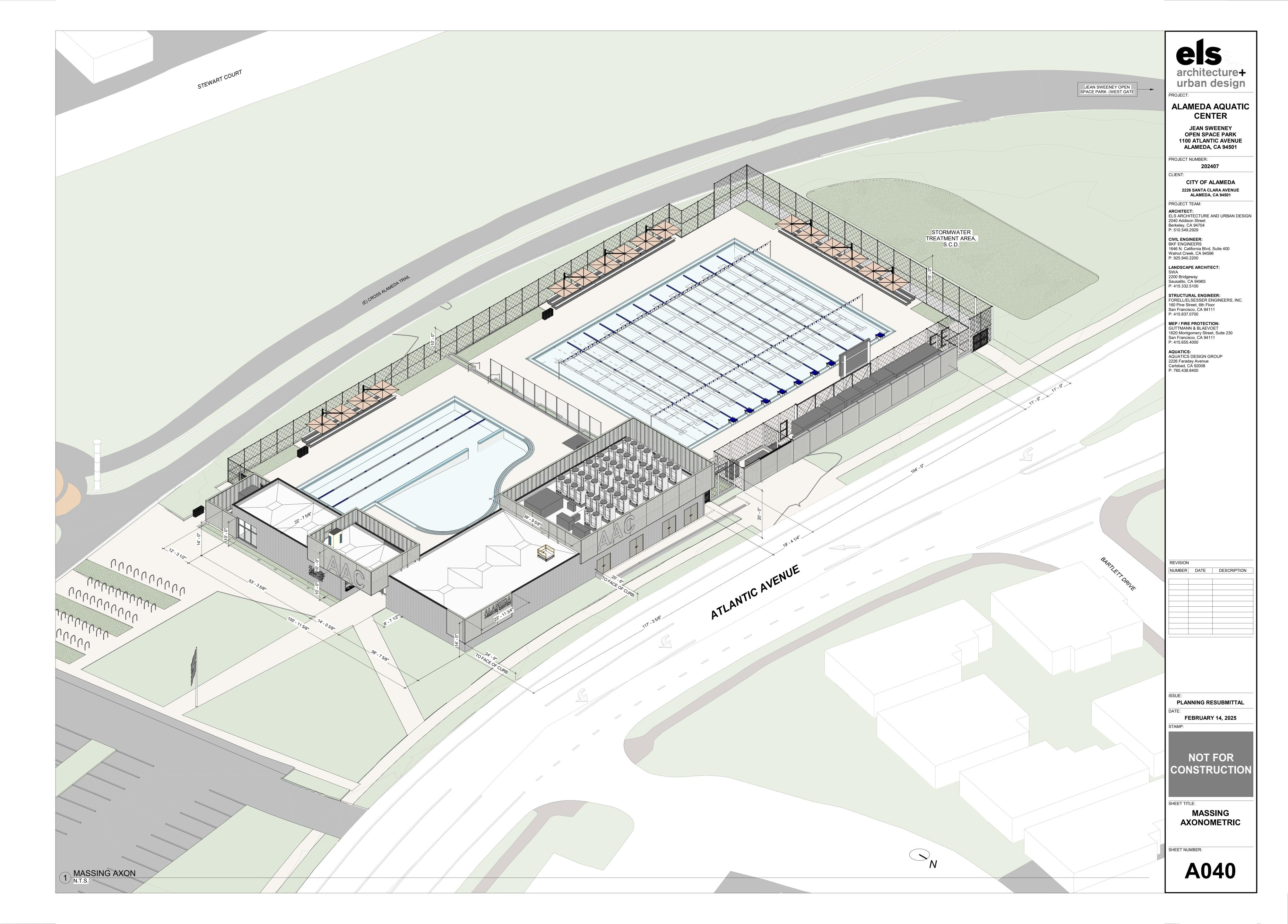
PLANNING RESUBMITTAL

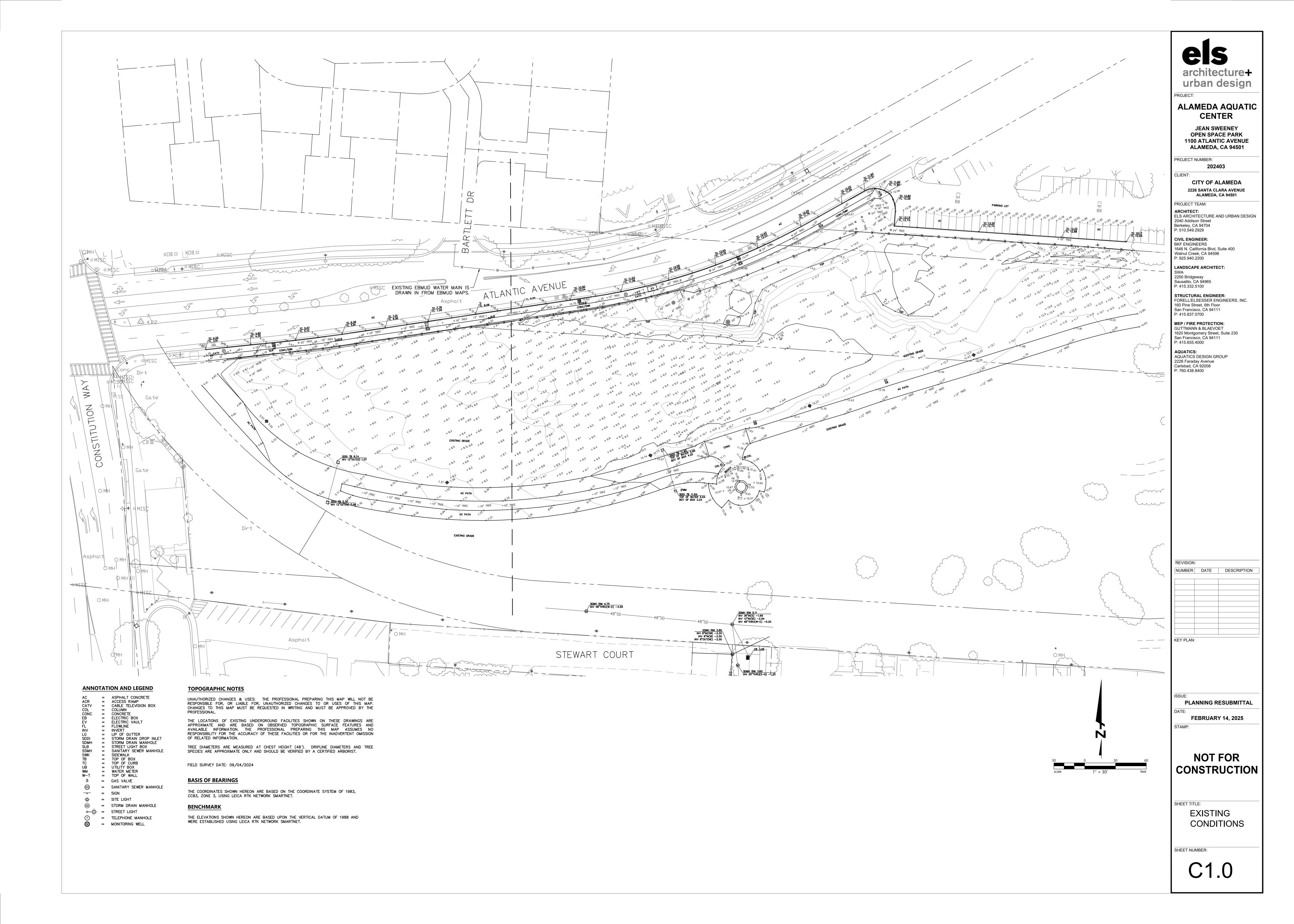
FEBRUARY 14, 2025

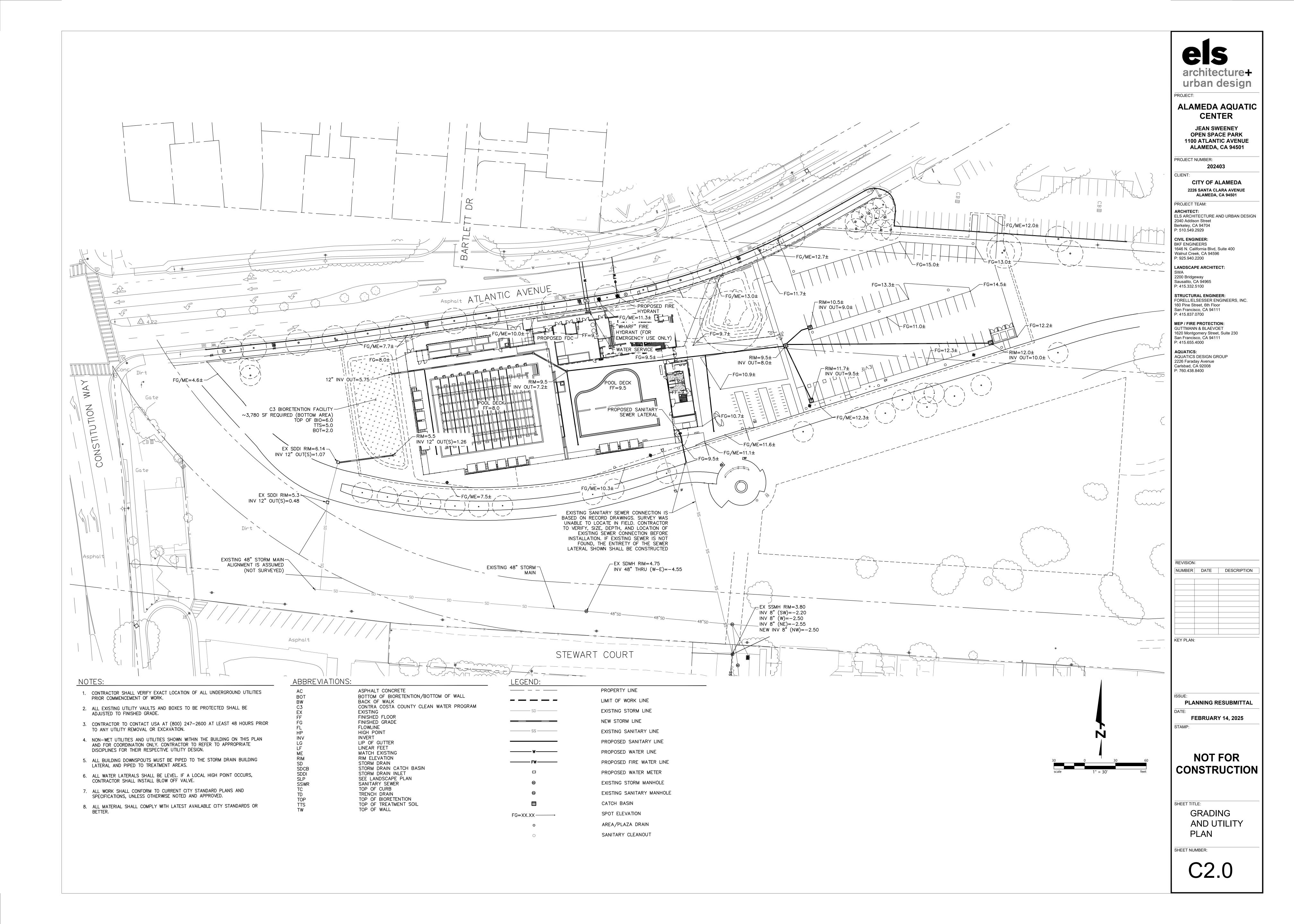
NOT FOR CONSTRUCTION

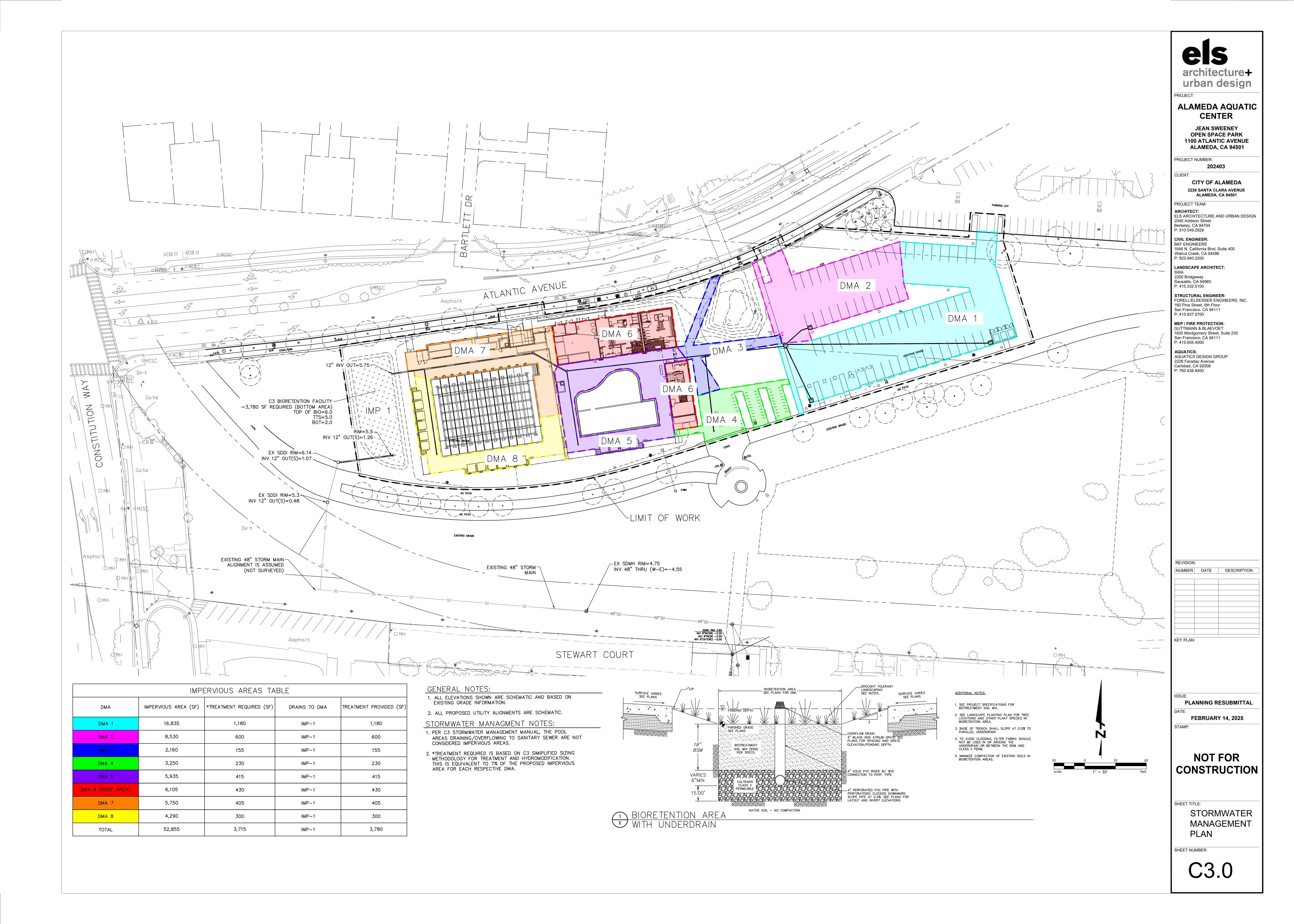
SHEET TITLE:

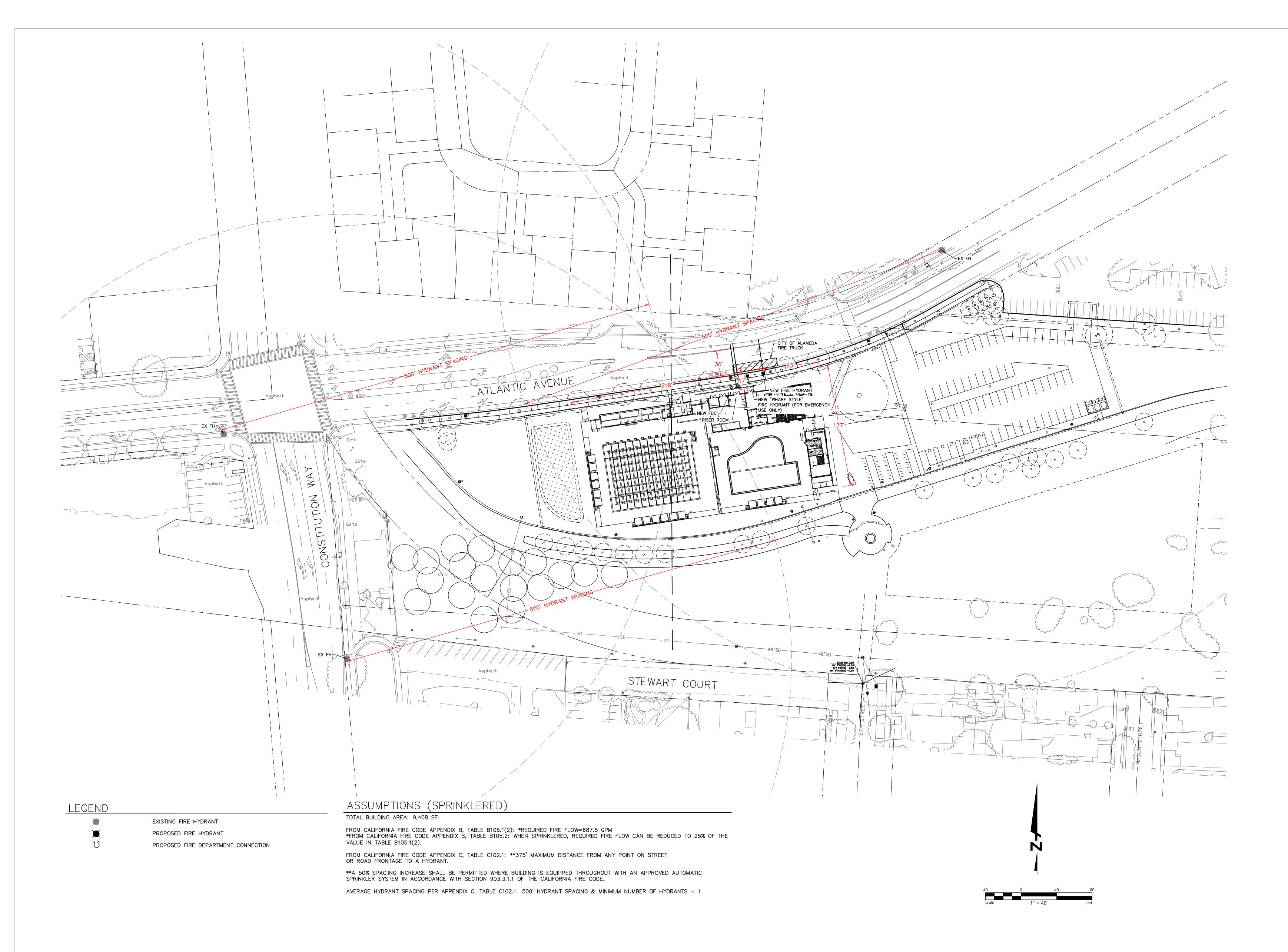
EXTERIOR MATERIALS











architecture+ urban design

ALAMEDA AQUATIC CENTER

JEAN SWEENEY OPEN SPACE PARK 1100 ATLANTIC AVENUE ALAMEDA, CA 94501

PROJECT NUMBER:

202403

CITY OF ALAMEDA 2226 SANTA CLARA AVENUE ALAMEDA, CA 94501

PROJECT TEAM:

ARCHITECT: ELS ARCHITECTURE AND URBAN DESIGN 2040 Addison Street Berkeley, CA 94704 P: 510.549.2929

CIVIL ENGINEER:
BKF ENGINEERS
1646 N. California Blvd, Suite 400
Walnut Creek, CA 94596
P: 925.940.2200

LANDSCAPE ARCHITECT:

2200 Bridgeway Sausalito, CA 94965 P: 415.332.5100

STRUCTURAL ENGINEER:
FORELL/ELSESSER ENGINEERS, INC.
160 Pine Street, 6th Floor
San Francisco, CA 94111
P: 415.837.0700

MEP / FIRE PROTECTION:
GUTTMANN & BLAEVOET
1620 Montgomery Street, Suite 230
San Francisco, CA 94111
P: 415.655.4000

AQUATICS:
AQUATICS DESIGN GROUP
2226 Faraday Avenue
Carlsbad, CA 92008
P: 760.438.8400

NUMBER DATE DESCRIPTION

PLANNING RESUBMITTAL

FEBRUARY 14, 2025

KEY PLAN:

NOT FOR CONSTRUCTION

SHEET TITLE: ACCESS PLAN



els architecture+ urban design

PROJEC

ALAMEDA AQUATIC CENTER

JEAN SWEENEY OPEN SPACE PARK 1100 ATLANTIC AVENUE ALAMEDA, CA 94501

PROJECT NUMBER:

202403

CITY OF ALAMEDA
2226 SANTA CLARA AVENUI

2226 SANTA CLARA AVENUE ALAMEDA, CA 94501

ARCHITECT:
ELS ARCHITECTURE AND URBAN DESIGN
2040 Addison Street
Berkeley, CA 94704
P: 510.549.2929

CIVIL ENGINEER: BKF ENGINEERS 1646 N. California Blvd, Suite 400 Walnut Creek, CA 94596 P: 925.940.2200

LANDSCAPE ARCHITECT:

2200 Bridgeway Sausalito, CA 94965 P: 415.332.5100

STRUCTURAL ENGINEER:
FORELL/ELSESSER ENGINEERS, INC.
160 Pine Street, 6th Floor
San Francisco, CA 94111
P: 415.837.0700

MEP / FIRE PROTECTION:
GUTTMANN & BLAEVOET
1620 Montgomery Street, Suite 230
San Francisco, CA 94111
P: 415.655.4000

AQUATICS:
AQUATICS DESIGN GROUP
2226 Faraday Avenue
Carlsbad, CA 92008
P: 760.438.8400

REVISION:

NUMBER DATE DESCRIPTION

Scale

SUE:
PLANNING RESUBMITTAL

PEBRUARY 14, 2025

NOT FOR CONSTRUCTION

EXISTING CONDITIONS

SHEET NUME

L0.0



architecture+ urban design

ALAMEDA AQUATIC CENTER

JEAN SWEENEY OPEN SPACE PARK 1100 ATLANTIC AVENUE ALAMEDA, CA 94501

PROJECT NUMBER:

202403

CITY OF ALAMEDA

2226 SANTA CLARA AVENUE ALAMEDA, CA 94501

PROJECT TEAM: ARCHITECT:
ELS ARCHITECTURE AND URBAN DESIGN
2040 Addison Street

CIVIL ENGINEER: BKF ENGINEERS 1646 N. California Blvd, Suite 400 Walnut Creek, CA 94596 P: 925.940.2200

LANDSCAPE ARCHITECT:

2200 Bridgeway Sausalito, CA 94965 P: 415.332.5100

STRUCTURAL ENGINEER: FORELL/ELSESSER ENGINEERS, INC. 160 Pine Street, 6th Floor San Francisco, CA 94111

MEP / FIRE PROTECTION: GUTTMANN & BLAEVOET 1620 Montgomery Street, Suite 230 San Francisco, CA 94111 P: 415.655.4000

AQUATICS:
AQUATICS DESIGN GROUP
2226 Faraday Avenue
Carlsbad, CA 92008

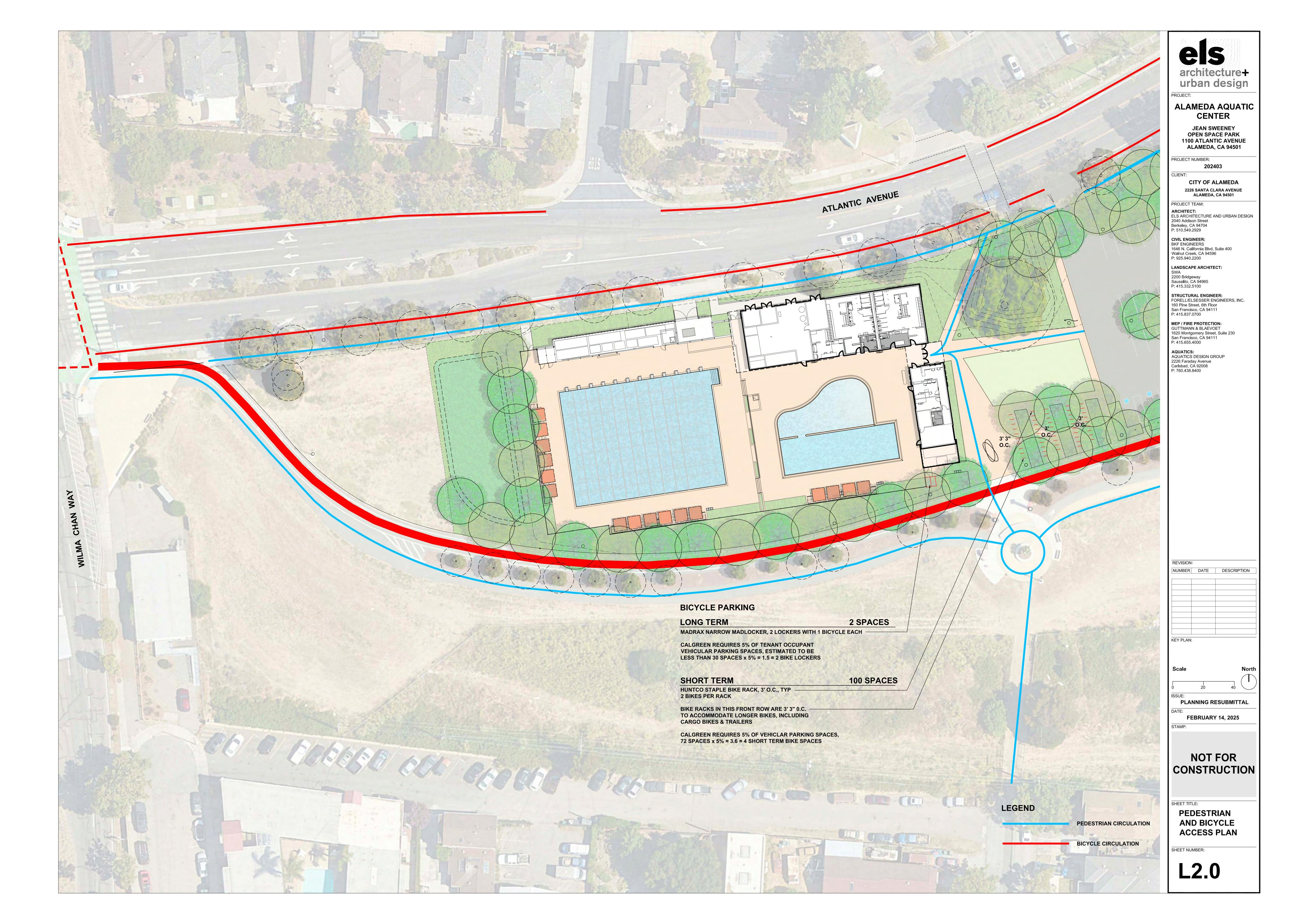
NUMBER DATE DESCRIPTION

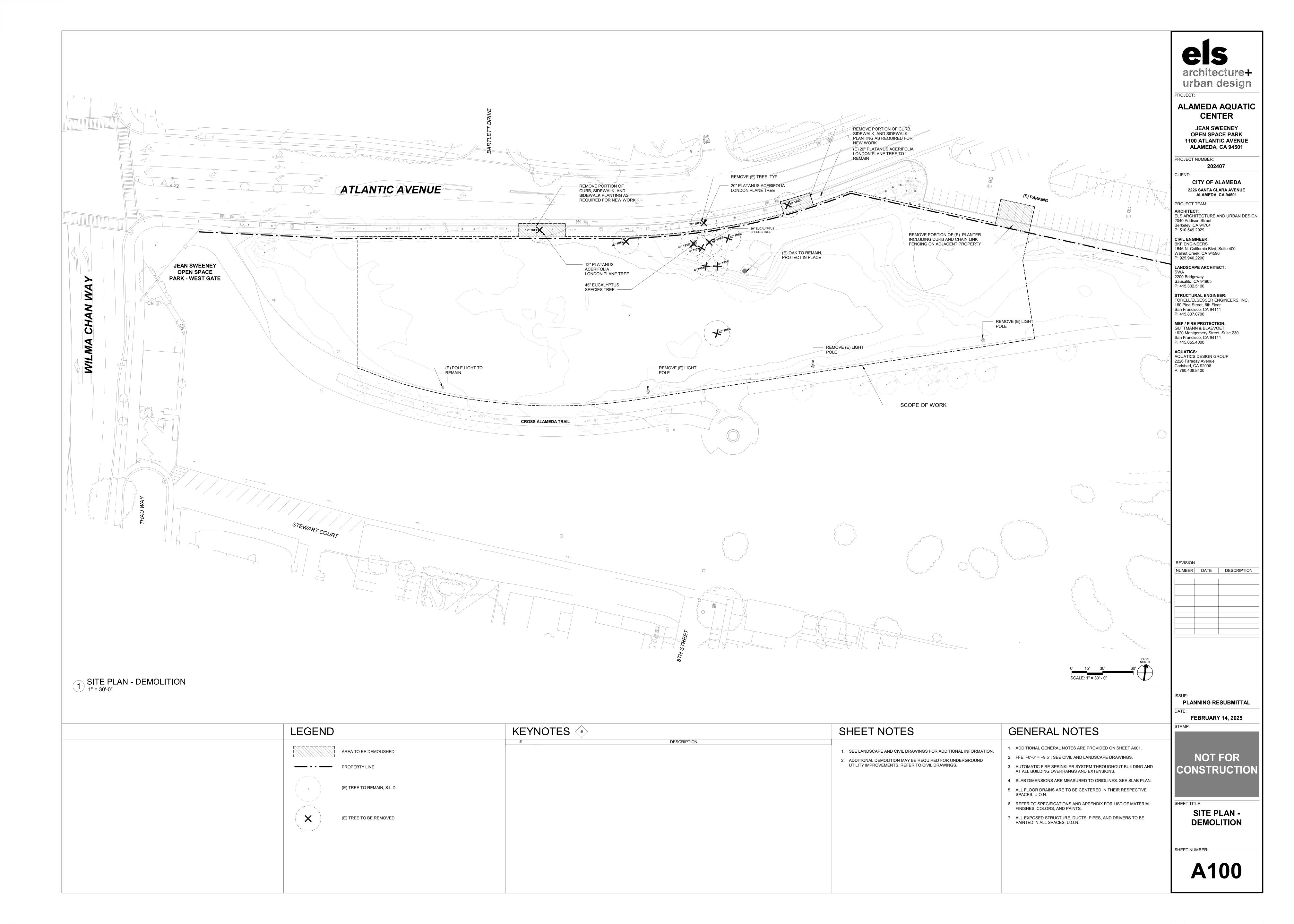
PLANNING RESUBMITTAL

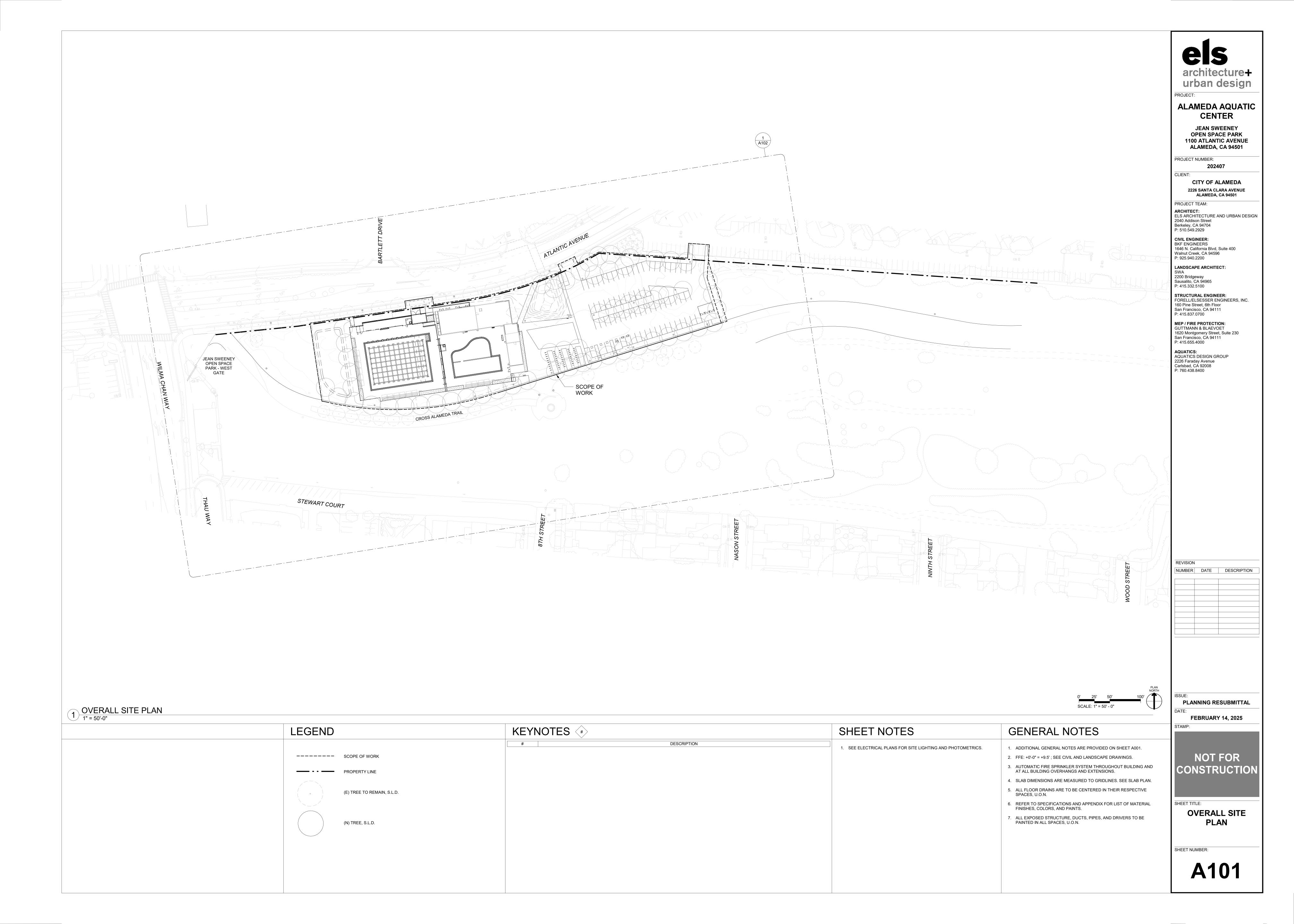
FEBRUARY 14, 2025

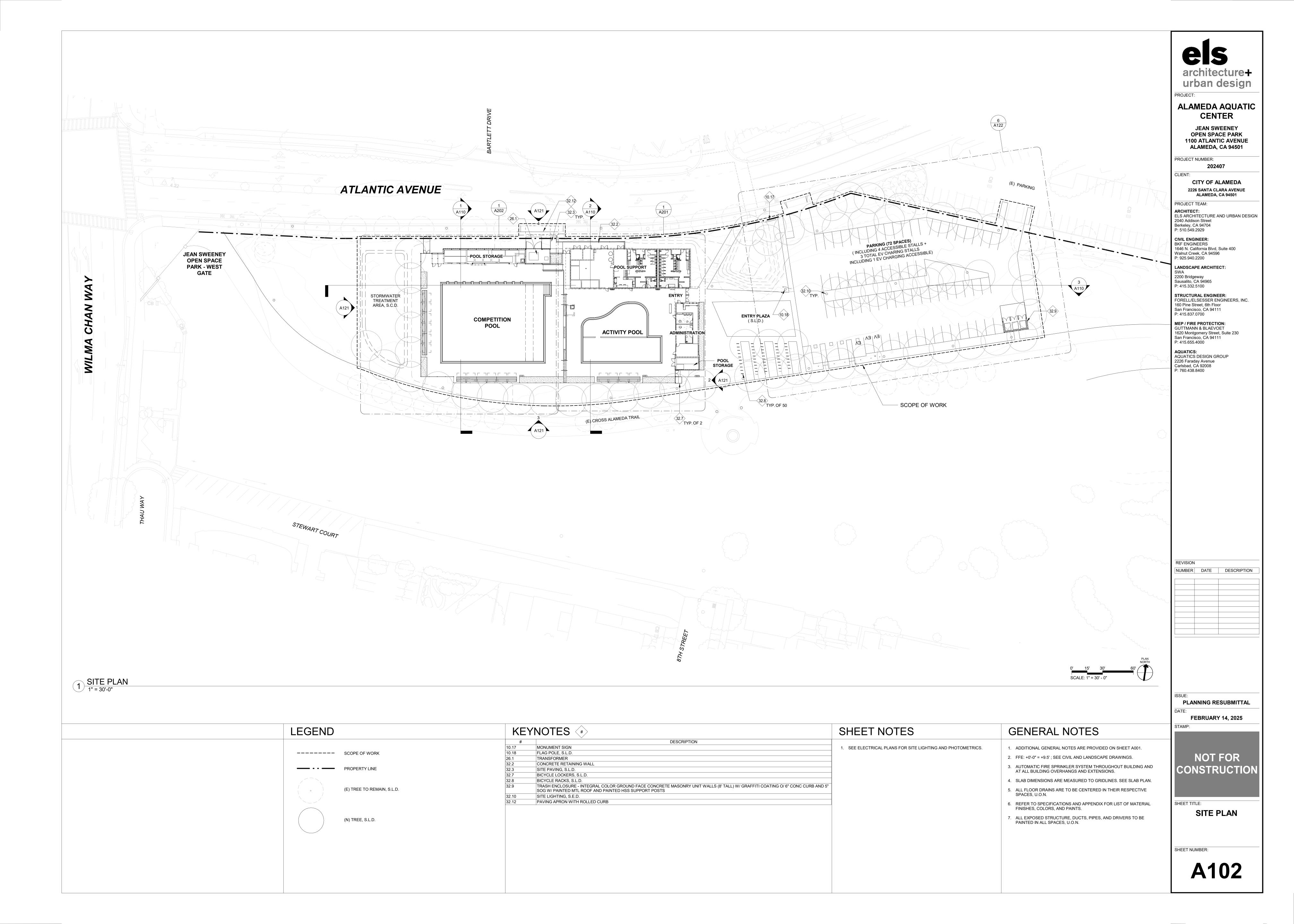
NOT FOR CONSTRUCTION

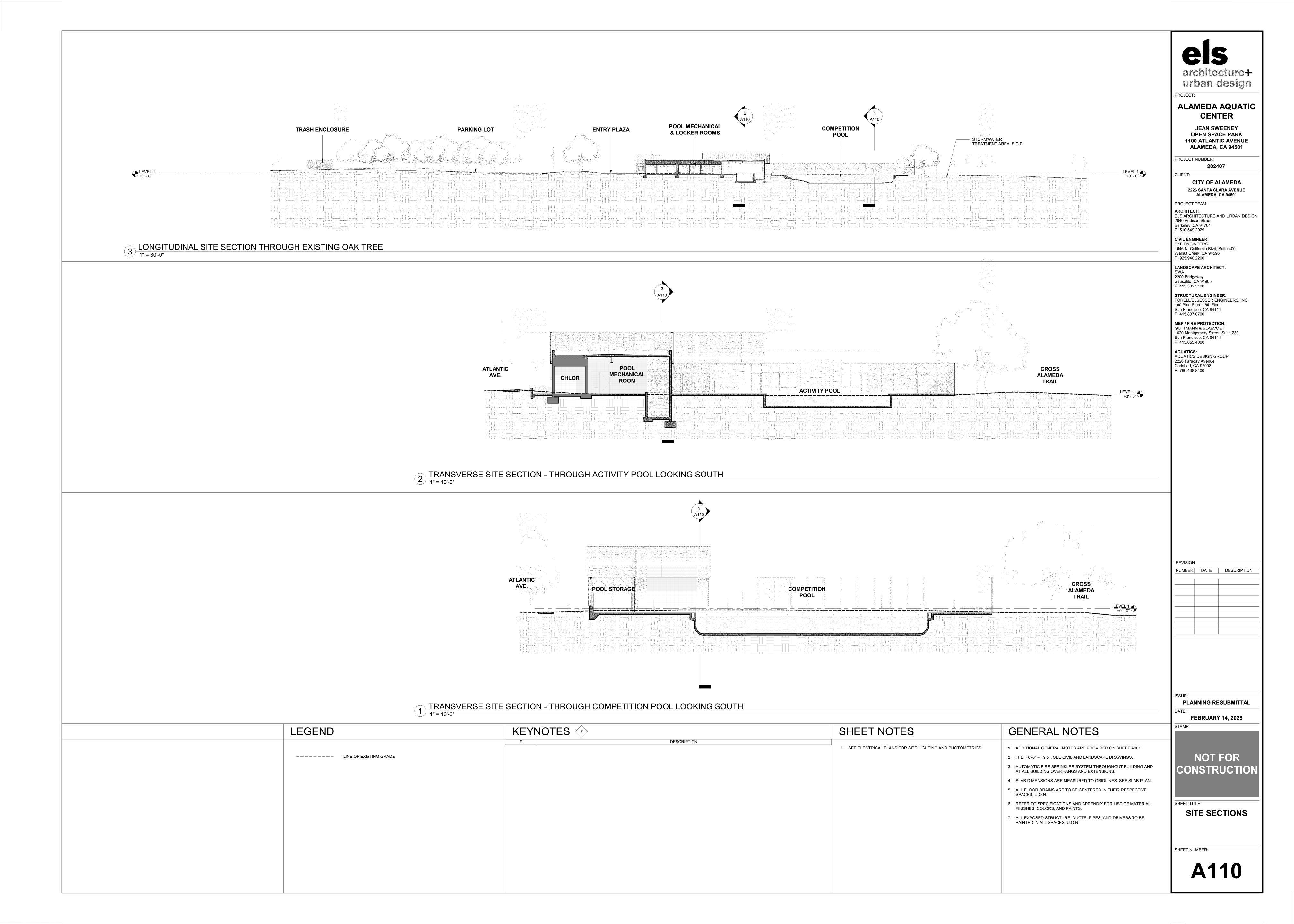
LANDSCAPE SITE PLAN

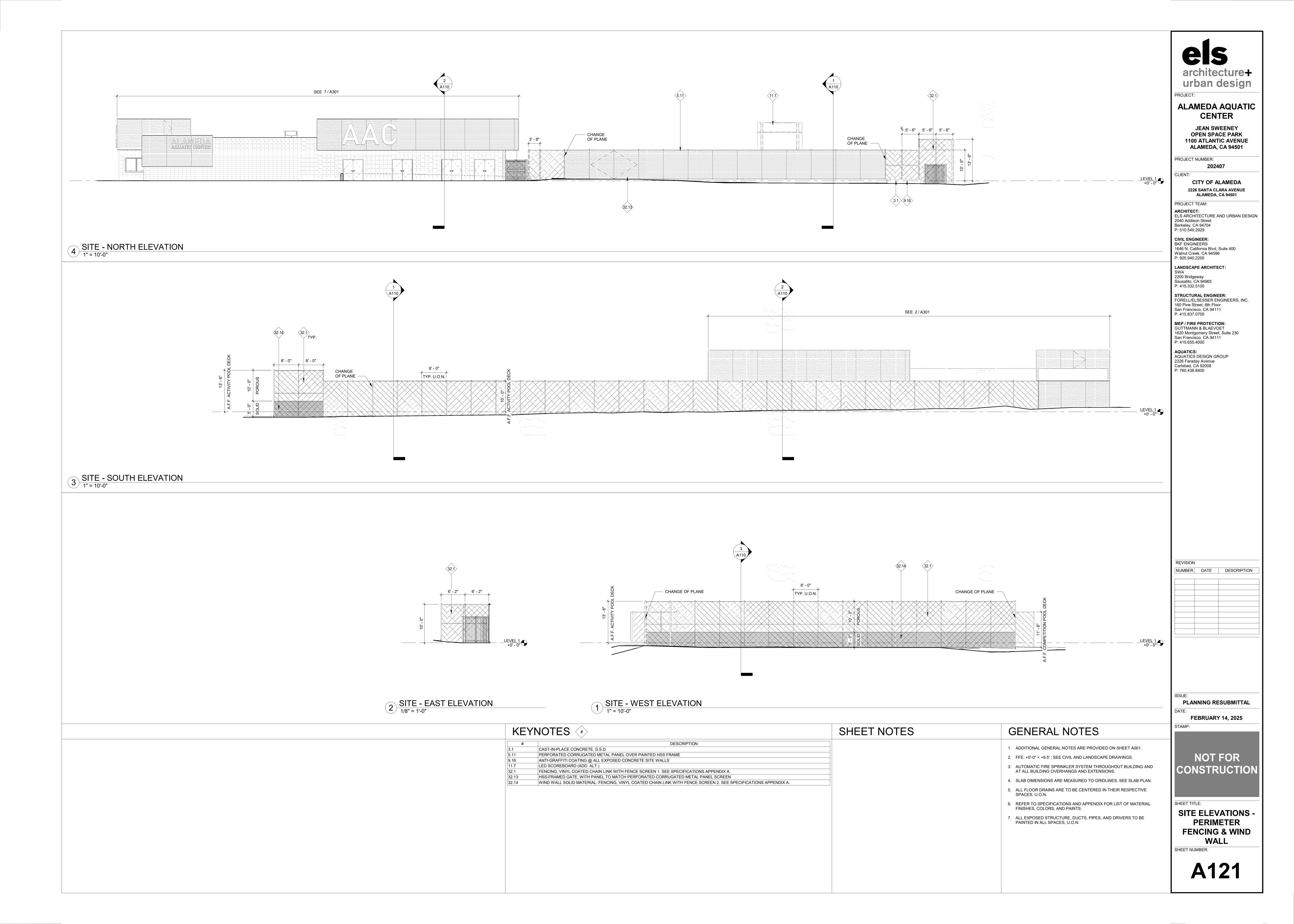


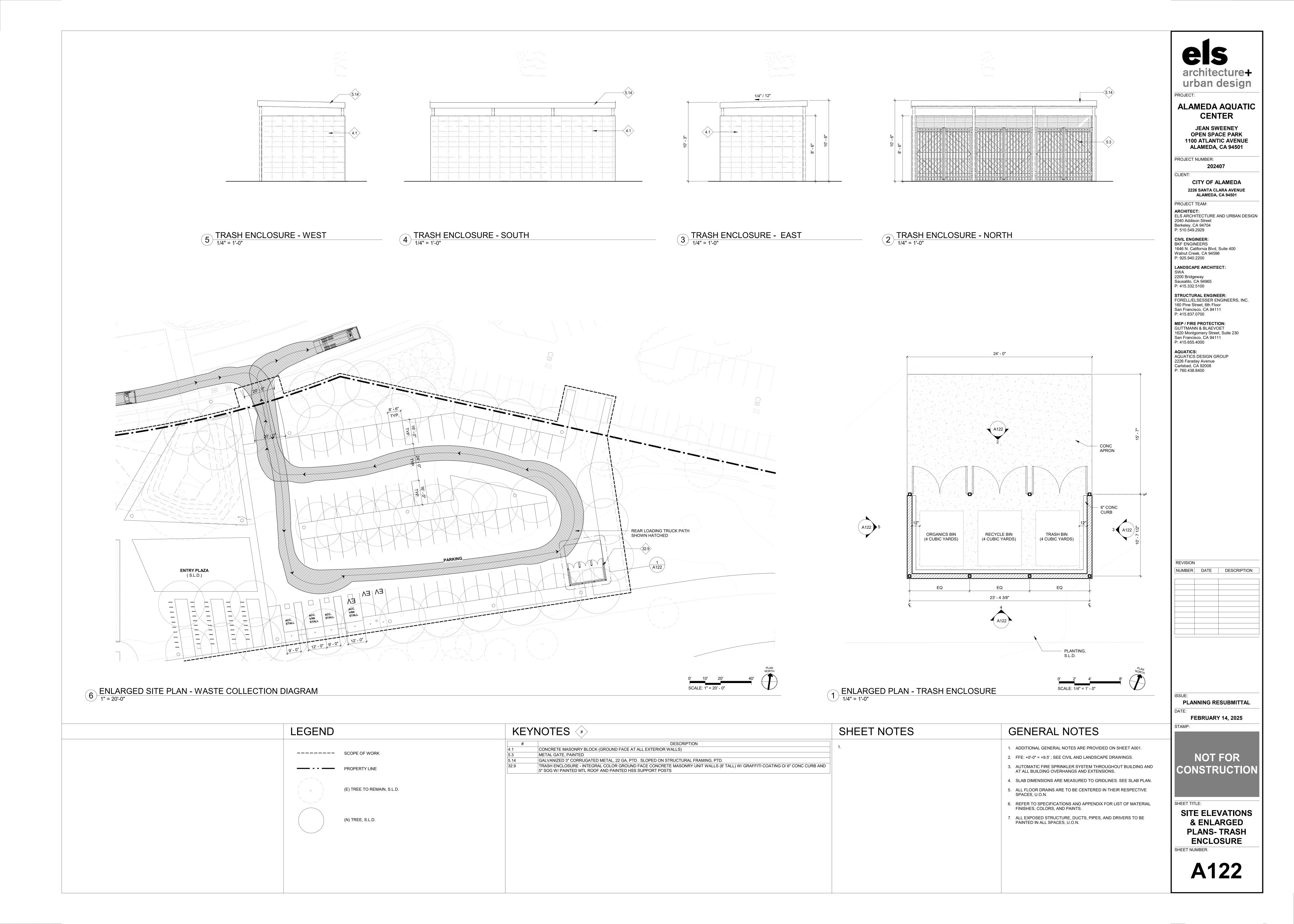


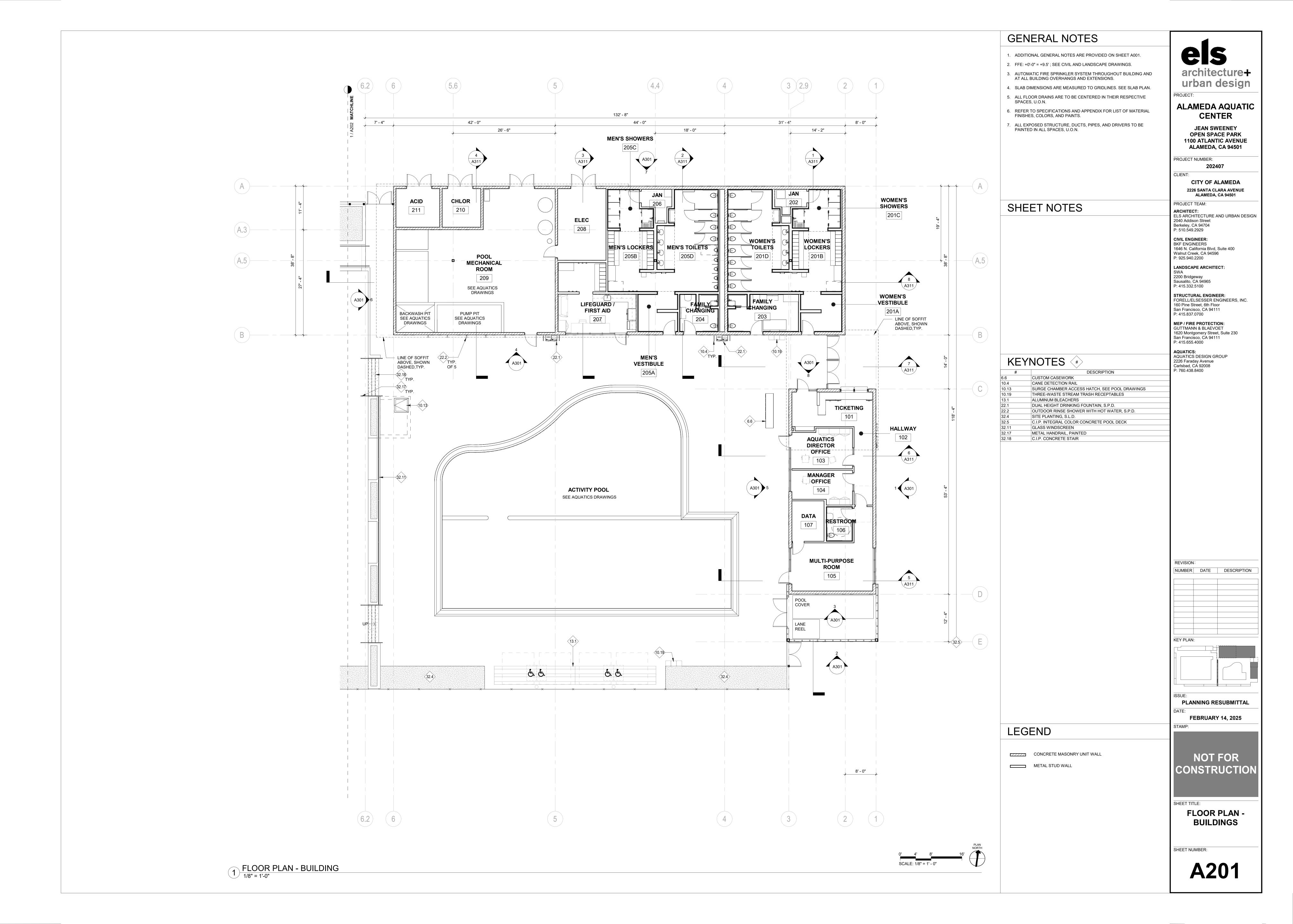





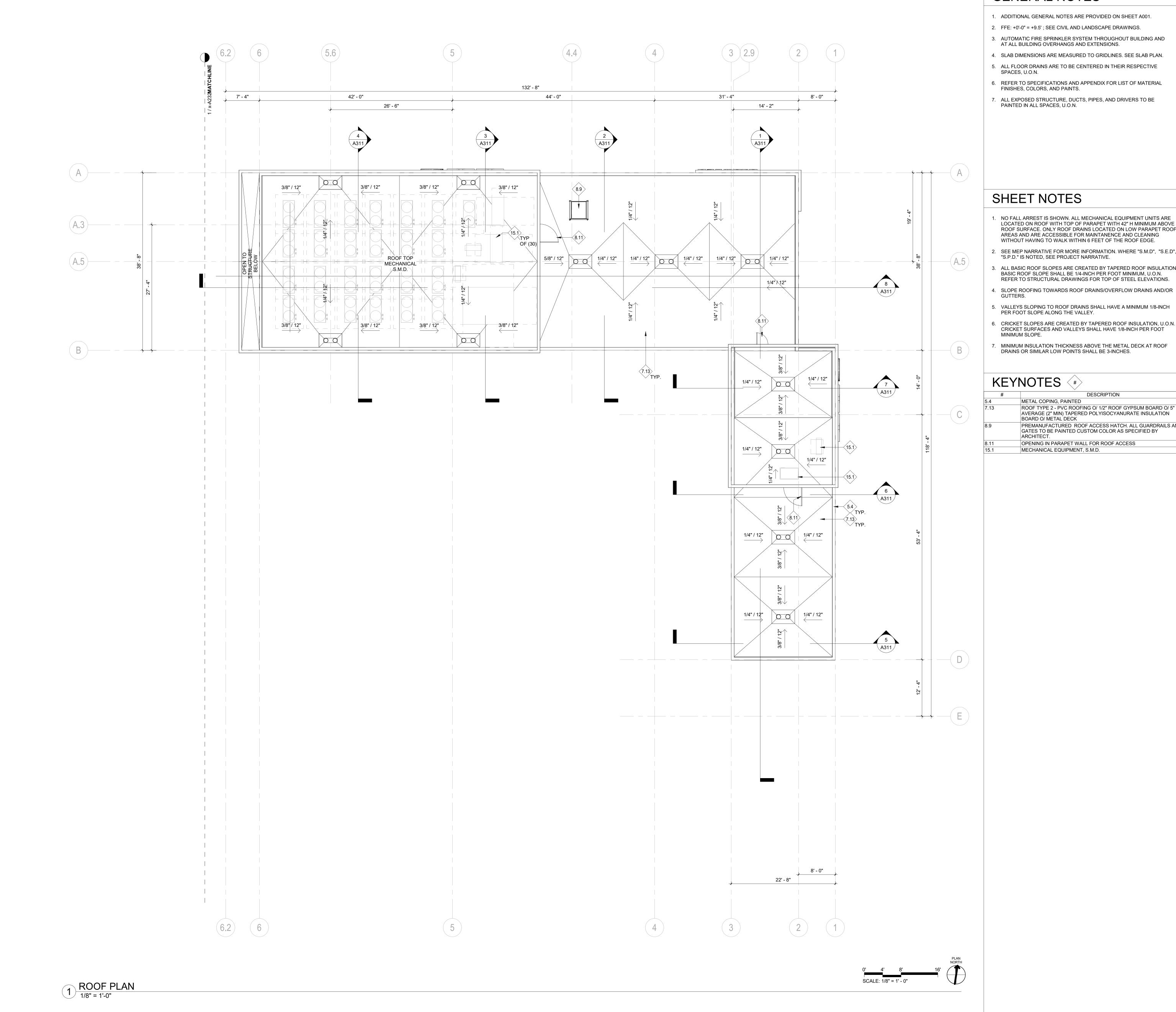












GENERAL NOTES

- 1. ADDITIONAL GENERAL NOTES ARE PROVIDED ON SHEET A001.

- 4. SLAB DIMENSIONS ARE MEASURED TO GRIDLINES. SEE SLAB PLAN.

- 7. ALL EXPOSED STRUCTURE, DUCTS, PIPES, AND DRIVERS TO BE

- . NO FALL ARREST IS SHOWN. ALL MECHANICAL EQUIPMENT UNITS ARE LOCATED ON ROOF WITH TOP OF PARAPET WITH 42" H MINIMUM ABOVE ROOF SURFACE. ONLY ROOF DRAINS LOCATED ON LOW PARAPET ROOF AREAS AND ARE ACCESSIBLE FOR MAINTANENCE AND CLEANING WITHOUT HAVING TO WALK WITHIN 6 FEET OF THE ROOF EDGE.
- "S.P.D." IS NOTED, SEE PROJECT NARRATIVE.
- 3. ALL BASIC ROOF SLOPES ARE CREATED BY TAPERED ROOF INSULATION. BASIC ROOF SLOPE SHALL BE 1/4-INCH PER FOOT MINIMUM, U.O.N.
- 4. SLOPE ROOFING TOWARDS ROOF DRAINS/OVERFLOW DRAINS AND/OR
- 6. CRICKET SLOPES ARE CREATED BY TAPERED ROOF INSULATION, U.O.N. CRICKET SURFACES AND VALLEYS SHALL HAVE 1/8-INCH PER FOOT
- MINIMUM INSULATION THICKNESS ABOVE THE METAL DECK AT ROOF DRAINS OR SIMILAR LOW POINTS SHALL BE 3-INCHES.
- DESCRIPTION
- ROOF TYPE 2 PVC ROOFING O/ 1/2" ROOF GYPSUM BOARD O/ 5" AVERAGE (2" MIN) TAPERED POLYISOCYANURATE INSULATION
 - PREMANUFACTURED ROOF ACCESS HATCH. ALL GUARDRAILS AND GATES TO BE PAINTED CUSTOM COLOR AS SPECIFIED BY
- OPENING IN PARAPET WALL FOR ROOF ACCESS

PROJECT:

architecture+ urban design

ALAMEDA AQUATIC

CENTER **JEAN SWEENEY**

OPEN SPACE PARK 1100 ATLANTIC AVENUE

ALAMEDA, CA 94501

202407

CITY OF ALAMEDA

PROJECT NUMBER:

2226 SANTA CLARA AVENUE ALAMEDA, CA 94501

PROJECT TEAM: ARCHITECT: ELS ARCHITECTURE AND URBAN DESIGN 2040 Addison Street Berkeley, CA 94704

CIVIL ENGINEER: BKF ENGINEERS 1646 N. California Blvd, Suite 400 Walnut Creek, CA 94596

P: 510.549.2929

2200 Bridgeway

Sausalito, CA 94965

San Francisco, CA 94111

P: 415.837.0700

P: 760.438.8400

P: 925.940.2200 LANDSCAPE ARCHITECT:

P: 415.332.5100 STRUCTURAL ENGINEER: FORELL/ELSESSER ENGINEERS, INC. 160 Pine Street, 6th Floor

MEP / FIRE PROTECTION: GUTTMANN & BLAEVOET 1620 Montgomery Street, Suite 230 San Francisco, CA 94111

P: 415.655.4000 **AQUATICS:** AQUATICS DESIGN GROUP 2226 Faraday Avenue Carlsbad, CA 92008

NUMBER DATE DESCRIPTION

PLANNING RESUBMITTAL

CONSTRUCTION

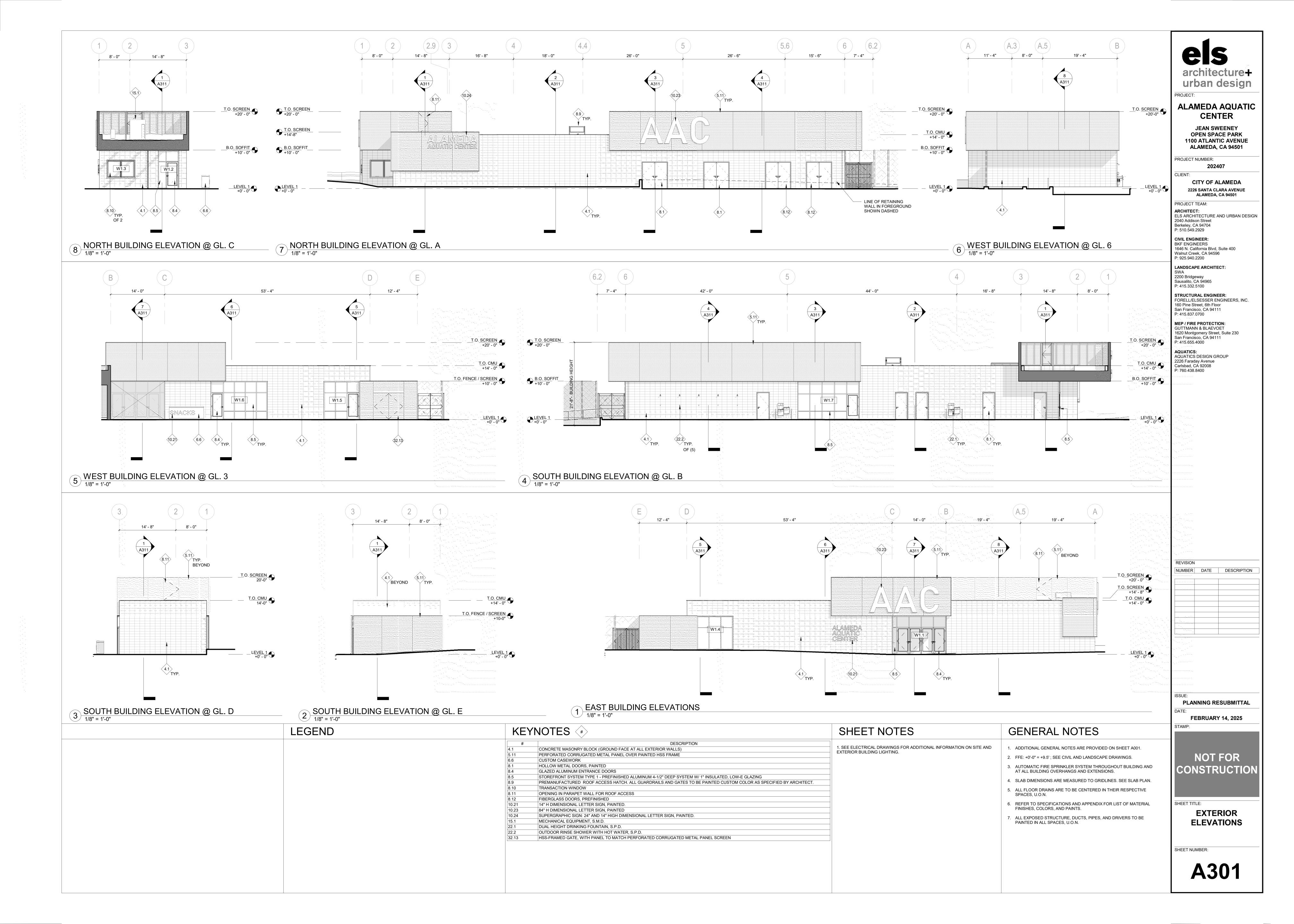
FEBRUARY 14, 2025

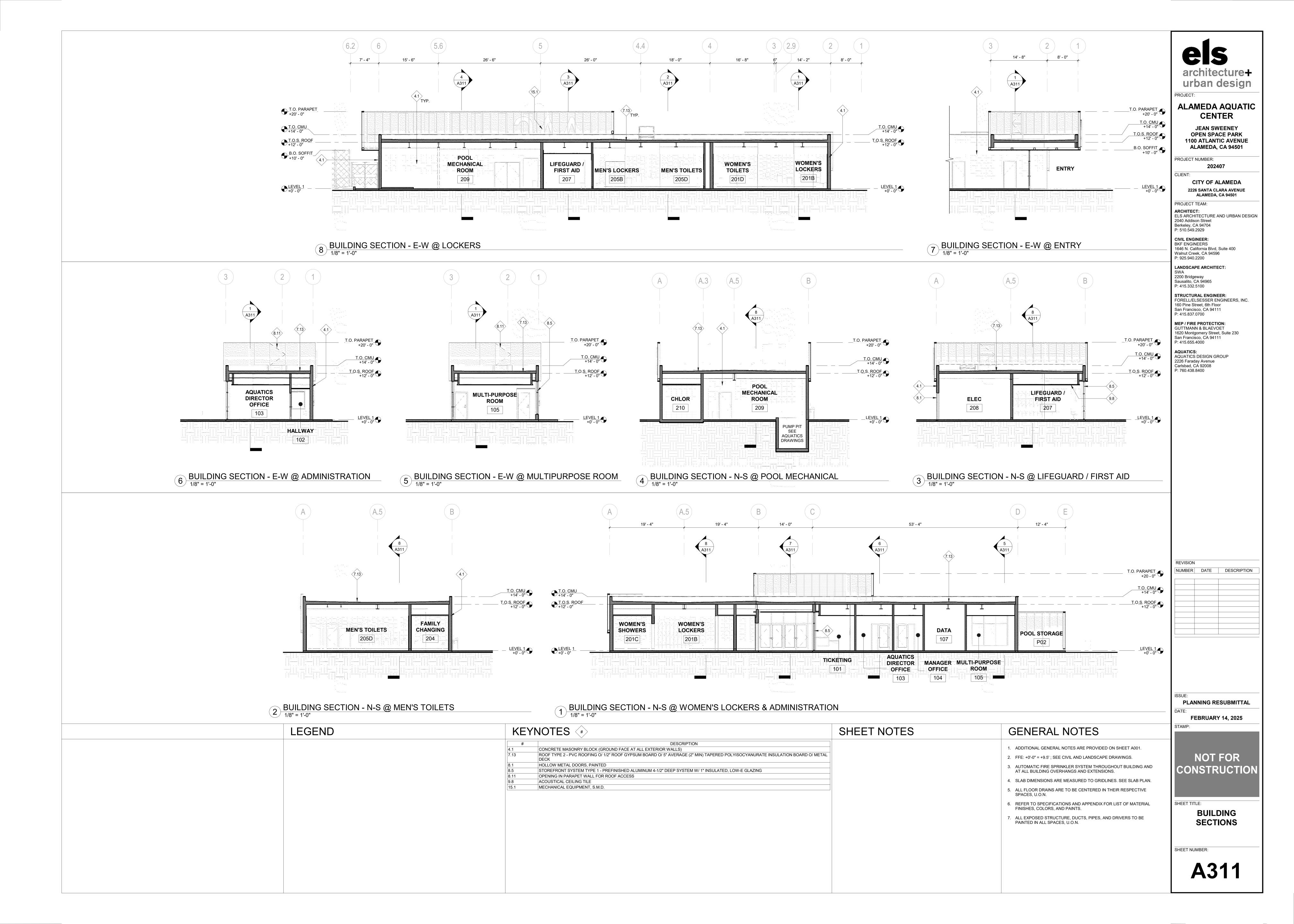
SHEET TITLE:

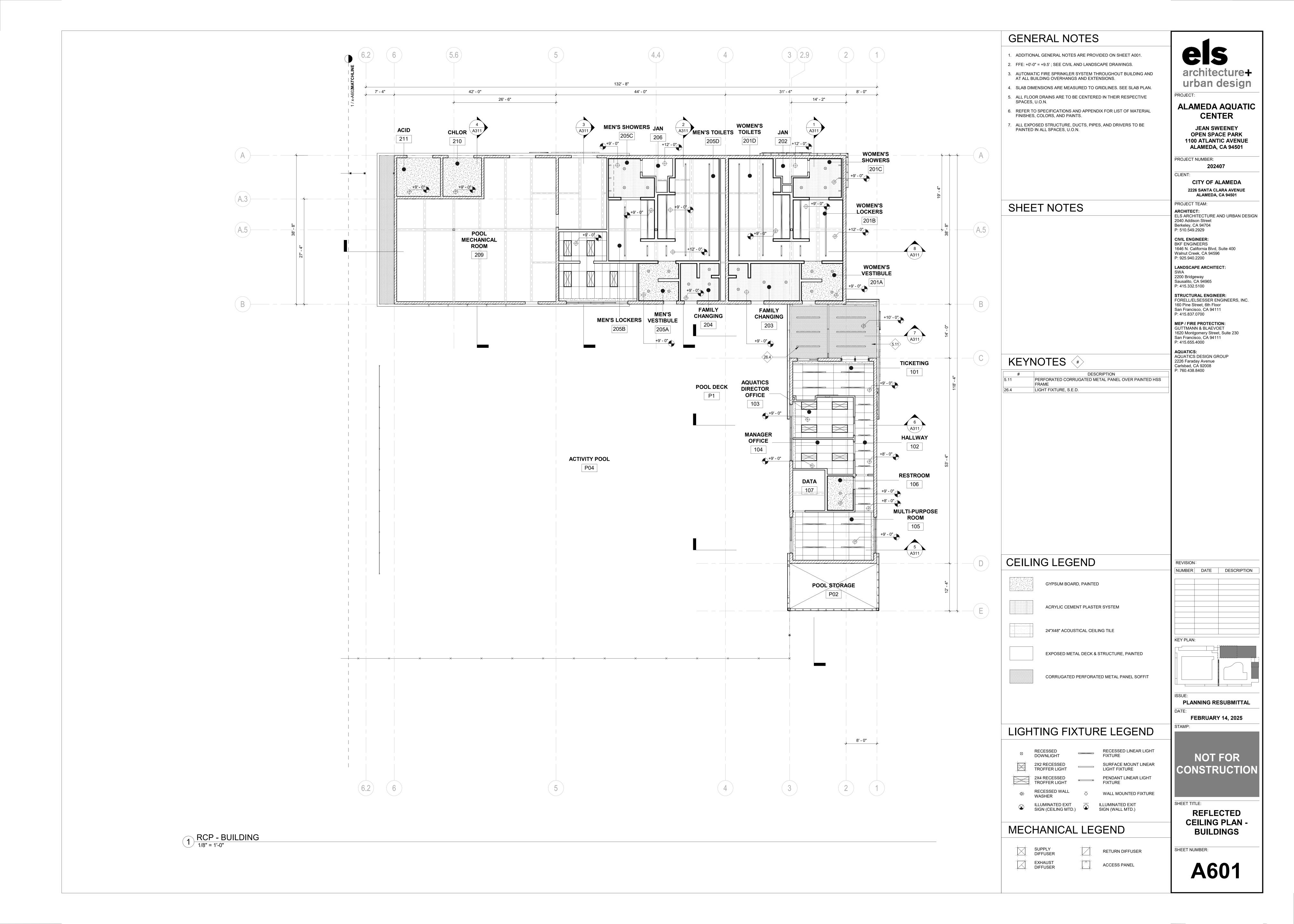
ROOF PLAN -BUILDINGS


SHEET NUMBER:

A231













Luncin sine Cab a	- dula IED													
Luminaire Sche	Luminaire Schedule - LED													
Project: ALAME	EDA AQUATIC	CENTER												
Symbol Qty L		Label	Arrangement	LLF	Luminaire	Luminaire	Description	Filename						
					Lumens	Watts								
•	3	ZYA1	Single	0.900	8345	73	VISIONAIRE PRE-2-M-T5W-32LC-7-4K @ 16'	PRE-2-M_T5W_32LC_7_4K.IES						
•	6	ZYB1	Single	0.900	7953	73	VISIONAIRE PRE-2-M-T4-32LC-7-4K @ 16'	PRE-2-M_T4_32LC_7_4K.IES						
	6	ZYE1	Single	0.900	3151	26	VISIONAIRE PRE-2-M-T5W-16LC-5-4K @ 12'	PRE-2-M_T5W_16LC_5_4K.IES						

Calculation Summary												
Project: ALAMEDA AQUATIC CENTER												
Description	CalcType	Units	Avg	Max	Min	Avg/Min	Max/Min					
BIKE PATH AND PED WALKWAYS	Illuminance	Fc	0.26	3.72	0.00	N.A.	N.A.					
PARKING LOT	Illuminance	Fc	1.77	5.62	0.15	11.80	37.47					
PLAZA AREAS	Illuminance	Fc	0.75	2.50	0.06	12.50	41.67					

architecture+ urban design

ALAMEDA AQUATIC CENTER

JEAN SWEENEY OPEN SPACE PARK 1100 ATLANTIC AVENUE ALAMEDA, CA 94501

PROJECT NUMBER:

202407

CITY OF ALAMEDA 2226 SANTA CLARA AVENUE ALAMEDA, CA 94501

PROJECT TEAM:

ARCHITECT:
ELS ARCHITECTURE AND URBAN DESIGN
2040 Addison Street
Berkeley, CA 94704
P: 510.549.2929

CIVIL ENGINEER:
BKF ENGINEERS
1646 N. California Blvd, Suite 400
Walnut Creek, CA 94596
P: 925.940.2200

LANDSCAPE ARCHITECT:

2200 Bridgeway Sausalito, CA 94965 P: 415.332.5100

STRUCTURAL ENGINEER:
FORELL/ELSESSER ENGINEERS, INC.
160 Pine Street, 6th Floor
San Francisco, CA 94111
P: 415.837.0700

MEP / FIRE PROTECTION:
GUTTMANN & BLAEVOET
1620 Montgomery Street, Suite 230
San Francisco, CA 94111
P: 415.655.4000

AQUATICS:
AQUATICS DESIGN GROUP
2226 Faraday Avenue
Carlsbad, CA 92008
P: 760.438.8400

NUMBER DATE DESCRIPTION

PLANNING RESUBMITTAL

FEBRUARY 14, 2025

NOT FOR CONSTRUCTION

SITE PLAN **PHOTOMETRIC CALCULATION**

SHEET NUMBER:

E103

