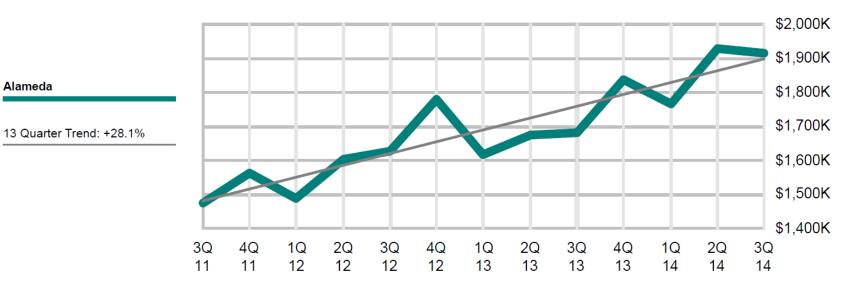
for the period ending December 2014

- Discretionary Report of fourth largest revenue source
 - 40% or \$2.3 million of the current year's budget was collected through December 2014.
 - Taxes collected at source during one quarter are remitted to City in next quarter
 - Example: Taxes collected in the store from July through September are sent to the City starting in October and ending in December.



for the period ending December 2014



Agency Trend

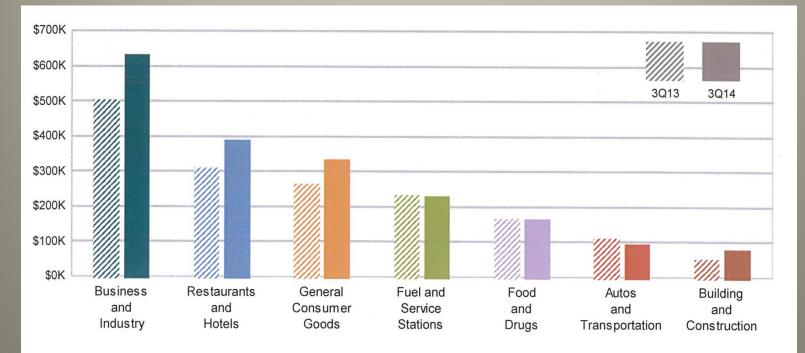


for the period ending December 2014 • Citywide Sales Tax Trends

- Sales Tax trends continues to be strong for the City
- The top 25 businesses remitting sales tax represent 54%
- The top 100 business remitting sales tax represent 78%
- Largest gains this past quarter over last year
 - Business and Industry 25.5%
 - Restaurants and Hotels 25.1%
 - General Consumer Goods 26.7%
 - Countywide use tax pools have also increased as they are boosted by the rising shift to online shopping.



for the period ending December 2014



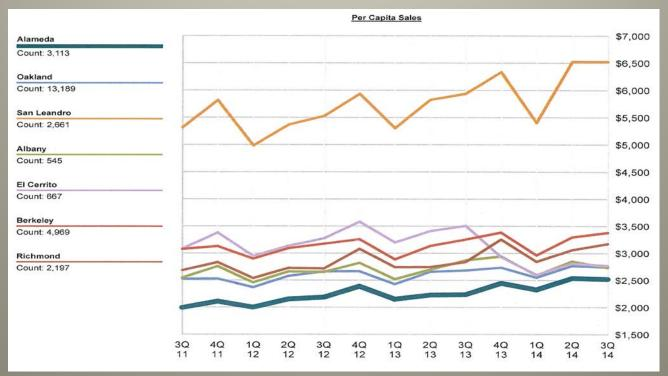


for the period ending December 2014

- Transportation and Fuel saw a slight decline in the current quarter of 5% as a result of increased production
- The impact of falling gas prices:
 - Fuel prices continue to drop and in December dropped to the lowest in 5 years.
 - Lower fuel prices and gains in fuel efficiency may sustain lower fuel costs for much of 2015.
 - Partial offsets may be seen by increased travel/fuel consumption along with new green emission requirements that took place January 1, 2015.



for the period ending December 2014



Alameda