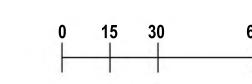


ALAMEDA POINT - NEIGHBORHOOD PARK | ALAMEDA, CA











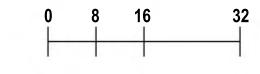
**NEIGHBORHOOD PARK - BLOCK 21** 

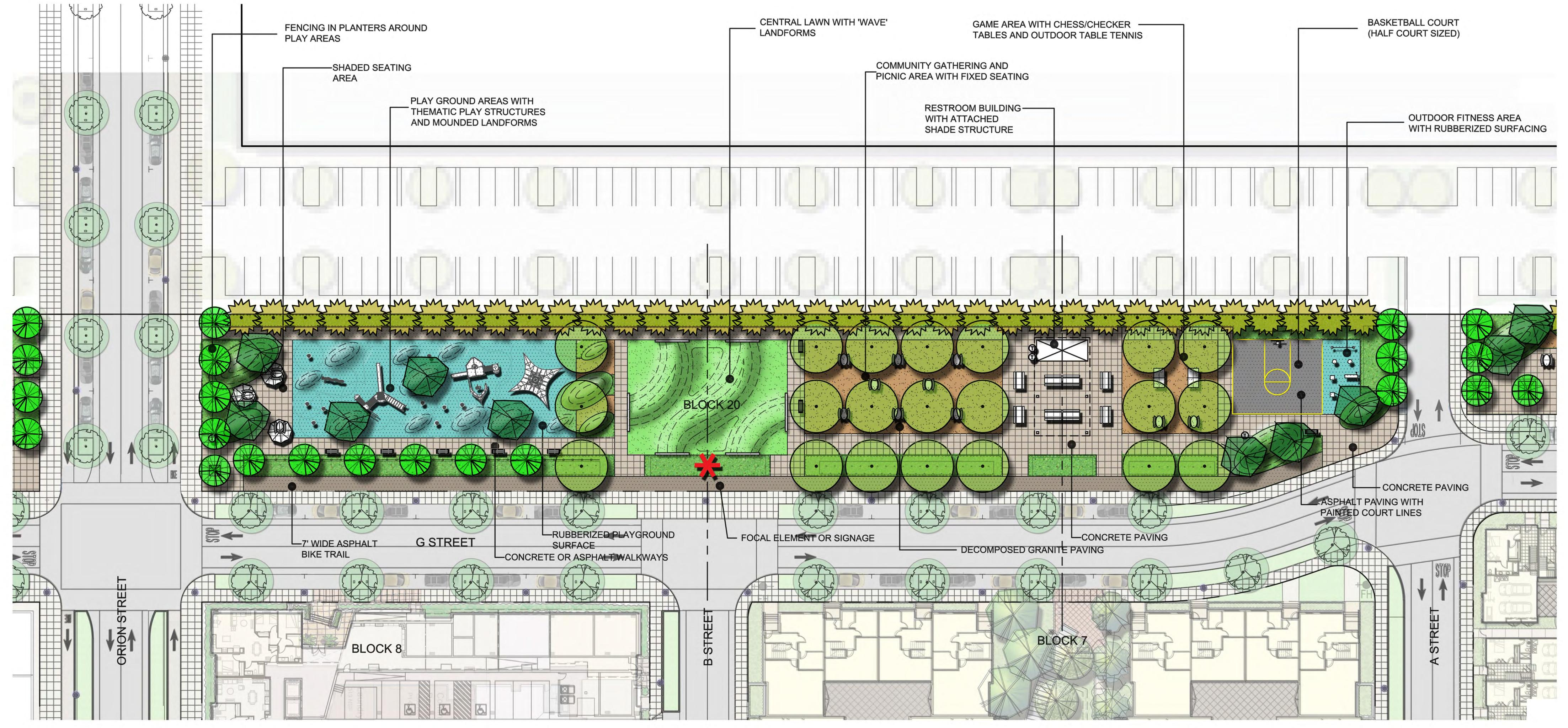
ALAMEDA POINT - NEIGHBORHOOD PARK | ALAMEDA, CA











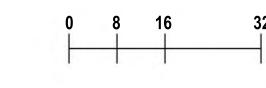
**NEIGHBORHOOD PARK - BLOCK 20** 

ALAMEDA POINT - NEIGHBORHOOD PARK | ALAMEDA, CA

NEIGHBORHOOD PARK CONCEPTUAL LANDSCAPE PLAN









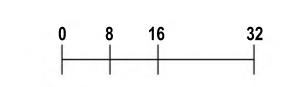
NEIGHBORHOOD PARK - BLOCK 18

ALAMEDA POINT - NEIGHBORHOOD PARK | ALAMEDA, CA









## PLANT PALETTE

TREES					
KEY	SIZE	BOTANICAL NAME	COMMON NAME		WUCOLS
ARB MAR	*	Arbutus 'Marina'	Strawberry Tree		Low
COR FIC	*	Corymbia ficifolia	Red Flowering Gum		Low
LAG MUS		Lagerstoemia 'Muskogee'	Crape Myrtle		Low
LAG NAT	*	Lagerstroemia 'Natchez'	Crape Myrtle		Low
LAG TUS	*	Lagerstroemia 'Tuscarora'	Crape Myrtle		Low
LYO FLO	*	Lyonothamnus floribundus	Catalina Ironwood		Low
PIS CHI	*	Pistacia chinensis	Pistache		Low
POD MAC	*	Podocarpus gracillior	Yew Pine		Medium
QUE AGR	*	Quercus agrifolia	Coast Live Oak		Very Lov
QUE SHU	*	Quercus shumardii	Shumard Red Oak		Medium
QUE SUB	*	Quercus suber	Cork Oak		Low
SHRUBS		24" box standards unless otherwise			
SHRUBS					
KEY	SIZE	BOTANICAL NAME	COMMON NAME	SPACING	WUCOLS
ASD	5 gal	Asparagus densiflorus 'Myers'	Foxtail Fern	36"	Medium
AZB	5 gal	Anigozanthos 'Bush Gold'	Yellow Kangaroo Paw	24"	Low
CHT	5 gal	Chondropetalum tectorum	Cape Rush	18"	Low
CXT	1 gal	Carex tumulicola	Berkeley Sedge	18"	Low
DIB	5 gal	Dietes bicolor	Fortnight Lily	36"	Low
MCR	5 Gal	Muhlenbergia capillaris 'Regal Mist'	Regal Mist Pink Muhly Grass	30"	Low
PES	1 gal	Pennisetum spathiolatum	Slender Veldt Grass	30"	Low
PHB	5 Gal	Phormium t. 'Bronze Baby'	Bronze Baby Flax	48"	Low
RHI	5 gal	Rhaphiolepis indica 'Clara'	Indian Hawthorn	36"	Low
SAC	5 gal	Salvia clevelandii	Clevand Sage	30"	Low
SIB	1 Gal	Sisyrinchium bellum	Blue-Eyed Grass	18"	Low
GROUNDC	OVERS				
KEY	SIZE	BOTANICAL NAME	COMMON NAME	SPACING	WUCOLS
ARP	1 gal	Arctostaphylos 'Pacific Mist'	Manzanita	18"	Low
ERG	1 Gal	Erigeron glaucus 'Sea Breeze'	Seaside Daisy	12"	Low
7.000.00	11-12-1-12			0.000	117-17-1

# COLOR AND FINISH SCHEDULE

1 gal Myoporum parvifolium 'Putah Creek' Myoporum

### PEDESTRIAN CONCRETE PAVING

Type 1 Natural gray match city sideway Type 2 Color with medium Kahlua sandblast

1 gal Lantana x 'New Dawn'

Sod Blue Rye 50/50 Mix

## DECOMPOSED GRANITE

Sunset gold from Lyngso

## PLAYGROUND SURFACE

Poured in place "PlayBound" by Surface America Contact: Ross Recreation 855.892.3240 Color and pattern TBD

## CONCRETE WALLS

Color to be kahlua

# SKATE STOPPERS ON WALL

D135-8 FR chamfer from SKATE STOPPERS

## PLAYGROUND AND FITNESS EQUIPMENT

To be Determined



Available from Delta Bluegrass Company

Charlie by Landscapeforms Color to be stormcloud

24"

48"

PICNIC TABLE
DuMor #475
Metalwork to be Charcoal Wood to be IPE

## **BENCH**

Spreading Lantana

Backed-DuMor #472 Backless—DuMor #473 Metalwork to be Charcoal Wood to be IPE

#### **BBQ**

DuMor grill #21



PLAYGROUND SURFACING AND MOUNDS



PEDESTRIAN CONCRETE PAVING




SHADE STRUCTURE, **Precast Columns with Wood Trellis** 



**DECOMPOSED GRANITE SEATING AREA** 



**MOUNDED LANDFORMS** 



STORMWATER TREATMENT AREAS WITH DROUGHT TOLERANT PLANTING








**BBQ GRILLS** 



PARK BENCHES



THEMATIC AND ADVENTURE PLAY FEATURES



**RECEPTACLES** 



PARK TABLES



**PICNIC TABLES** 

ALAMEDA POINT - NEIGHBORHOOD PARK | ALAMEDA, CA

NEIGHBORHOOD PARK CONCEPTUAL MATERIALS PALETTE AND IMAGERY





08.15.16