

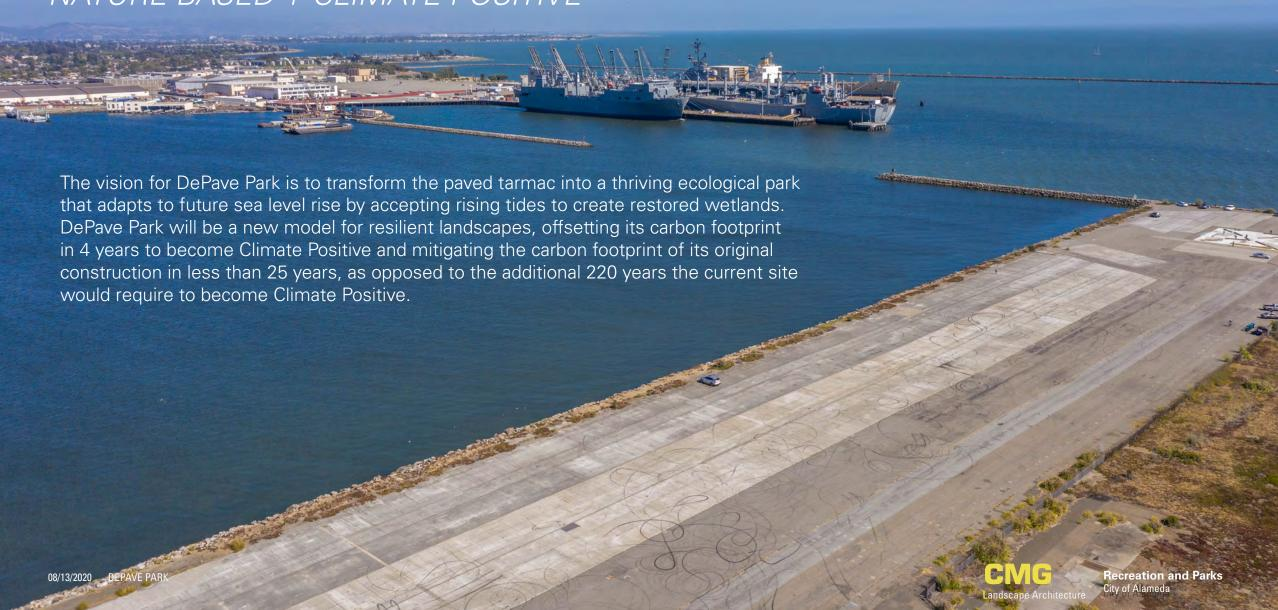
Alameda Point DePave Park Vision Plan

Landscape Architecture

Recreation and Parks
City of Alameda

THE VISION

NATURE BASED + CLIMATE POSITIVE





NATURE BASED + CLIMATE POSITIVE

DePave Park will become an ecologically productive landscape for native wildlife and a recreational and educational resource for the community.





PROPOSED PLAN



ENHANCED BY SEA LEVEL RISE









CLIMATE POSITIVE

DESIGN SCORECARD

Though re-purposing materials and minimizing additional carbon emissions and maximizing carbon sequestration DePave Park is a new model for Climate Positive Design.

Climate Positive Design **Scorecard**

Project Name Alameda De-Pave Park
Type of Project Park

4 years to positive

23 years to remediate previous land use

Net Impact over 50 years

Total Embodied Carbon from Materials

Total Carbon Sequestered by Plants over 50 years

Total Operational Carbon from Maintenance over 50 years

-8,268 tons

1,630,413 lbs CO₂-eq

18,569,173 lbs CO₂-eq

76,143 lbs CO₂-eq

Total Area

Impervious area
Permeable area
Planted area

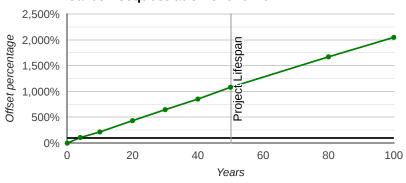
520,514 sq feet

40,275 sq feet 480,239 sq feet 480,239 sq feet

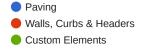
11.95 acres

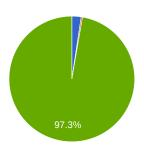
8% of total area 92% of total area 92% of total area

Carbon sequestration over time



Embodied carbon profile





BUILDING 25 REMOVED



